# Northwestern Journal of Technology and Intellectual Property

Volume 11 | Issue 6

Article 2

# <sup>2013</sup> Patent Claims Revisited

Dargaye Churnet

# **Recommended** Citation

Dargaye Churnet, *Patent Claims Revisited*, 11 Nw. J. TECH. & INTELL. PROP. 501 (2013). http://scholarlycommons.law.northwestern.edu/njtip/voll1/iss6/2

This Article is brought to you for free and open access by Northwestern University School of Law Scholarly Commons. It has been accepted for inclusion in Northwestern Journal of Technology and Intellectual Property by an authorized administrator of Northwestern University School of Law Scholarly Commons.

# N O R T H W E S T E R N JOURNAL OF TECHNOLOGY AND INTELLECTUAL PROPERTY

# **Patent Claims Revisited**

Dargaye Churnet



# August 2013

VOL. 11, NO. 6

© 2013 by Northwestern University School of Law Northwestern Journal of Technology and Intellectual Property

¶1

# **Patent Claims Revisited**

# **By Dargaye Churnet**<sup>\*</sup>

This paper proposes that the most beneficial patent reform begins with claim drafting regulations. Part I serves as an introduction. Part II highlights the problems with the nation's current patent system. This section discusses how each of these problems is caused in part by the current claim drafting regulations. Part III reviews the changes made by the America Invents Act. Part IV proposes new regulations for claim drafting that will offer more significant benefits than those provided by the America Invents Act. Specifically, this paper argues that by requiring applicants to include a claim chart defining each claim limitation, examiners at the PTO will need less time to understand the patent's scope, the PTO will issue higher quality patents, and patent litigation costs will be diminished because courts will devote less time to claim construction.

I.	INTRODUCTION	501
II.	PATENT PROCESS	503
	A. Claim Drafting	503
	B. Patent Examination	
	C. Patent Litigation	507
	1. Claim Construction	
	2. Patent Trolls	509
III.	AMERICA INVENTS ACT	510
IV.	PROPOSED SOLUTION	512
	A. Implementation	512
	B. Benefits	517
V.	CONCLUSION	519
APPE	ENDIX	520

# I. INTRODUCTION

On September 16, 2011, President Obama signed into law the most influential patent reform legislation in nearly sixty years. The Leahy-Smith America Invents Act ("Act") is Congress's attempt to overhaul a beleaguered patent system, which many believe was long overdue for reform. The Act does just that. It drastically changes the

<sup>&</sup>lt;sup>\*</sup> The author wrote this article in 2012 as a student at Northwestern University School of Law. Prior to attending Northwestern, the author served as a patent examiner at the United States Patent and Trademark Office for three years. The author has experience drafting and litigating patents. The author wishes to thank James Ferguson, an adjunct professor at Northwestern, for guidance in preparing this article.

filing system for U.S. patents along with the procedures for challenging applications filed to the United States Patent and Trademark Office (PTO). The Act further permits the PTO to set its own fees and maintain these funds in a separate account, thereby allowing the PTO to hire more examiners to attack the tremendous patent application backlog.

The Act was designed to fix a broken patent system. The U.S. patent system's problems include patent pendency (the time it takes the PTO to respond from the date on which the applicant files the application), the PTO's application backlog, the patent examination quality at the PTO, patent litigation costs, and abuse of the patent system by patent trolls, to name a few.

Although the Act addresses many of these issues peripherally, it fails to address the cause of most problems in the patent system. The problems faced in litigation are the result of a system that allows an inventor to amorphously define the metes and bounds of her invention. Far too often, patents—and, more specifically, the patent's claims—offer little guidance to third parties as to what exactly has been invented. Such confusion leaves even well-meaning manufacturers unaware that their devices or processes infringe upon another's intellectual property rights. This, in turn, leads the patentee to bring the infringer to court in an attempt to recover damages.

Before a court can address the issue of damages, it must first analyze the limitations of the asserted claims through claim construction. Through this process, the court reviews the patent's claims along with the prosecution history in an attempt to accurately ascertain the metes and bounds of the invention. Once the claim terms are defined, the court can then determine whether the defendant has infringed. Thus, claim construction is a pivotal element of patent litigation.

The claims are, similarly, the central focus of the patent examiner's review at the PTO. When the applicant has conceived of an invention and drafted a patent application, she submits it to the PTO for examination. An examiner must review the entire application under significant time constraints, and then search for relevant prior art references and draft an Office Action explaining why he has rejected or allowed the patent. The examiner's determination of whether the patent will be issued is based almost exclusively on the claims. The examiner must interpret the claims in light of the entire specification.

Reading an entire patent application and gaining a thorough understanding of the claims may take weeks. Patent examiners, however, are expected to do so in less than 24 hours. It is no wonder, then, that many have questioned the quality of patents the PTO has issued. It is unreasonable to expect a patent examiner to adequately review patent claims vaguely linked to a lengthy and technical specification in such a short amount of time. These "bad patents" the PTO grants then become the issue of litigation and claim construction.

**¶**7

¶6

¶2

¶3

¶4

¶5

This paper proposes that the most beneficial patent reform begins with claim drafting regulations. Part II highlights the problems with the nation's current patent system. This section discusses how each of these problems is caused in part by the current claim drafting regulations. Part III reviews the changes made by the America Invents Act. Part IV proposes new regulations for claim drafting that will offer more significant benefits than those provided by the America Invents Act. Specifically, this paper argues that by requiring patent applications to include a claim chart defining each claim limitation, the examiner at the PTO will need less time to understand the patent's

502

scope, the PTO will issue higher quality patents, and patent litigation costs will be diminished because courts will devote less time to claim construction.

## **II. PATENT PROCESS**

## A. Claim Drafting

**¶**8

¶9

¶10

To understand the value of claim drafting reform, one must first understand the critical role that claims play throughout the patent process. The process begins when an inventor conceives of a novel method, machine, manufacture, or composition of matter.<sup>1</sup> The inventor will likely seek to protect her intellectual property rights to the invention. She does so by applying for a patent, which rewards her full disclosure of the innovation with a temporary monopoly on the rights to the invention.<sup>2</sup>

The inventor—or more often, her patent attorney—must then draft a patent application to submit to the PTO. The application includes, in relevant parts: an abstract, drawings, a brief description of the drawings and invention, a specification describing the invention in detail, and, most importantly, the claims.<sup>3</sup>

Each section of the patent application plays a different role in providing as full a description of the invention as possible. The application begins with an abstract that provides the reader with a single- paragraph description of the invention, the details of which will be expounded upon throughout the application.<sup>4</sup> Next, the application must include drawings that are "necessary to understand the subject matter to be patented."<sup>5</sup> These drawings "show every feature of the invention as specified in the claims."<sup>6</sup> Depending on the invention, the drawings often display the invention from multiple views, with identifying symbols and references to allow the reader to associate the drawings with the claims and detailed specification.<sup>7</sup>

Immediately following the drawings is a section briefly describing each drawing in one or two sentences, providing the reader with a greater understanding of the aspects of the invention being displayed in the drawings.<sup>8</sup> Next, the inventor provides a brief summary of the invention. This section "should present the substance or general idea of the claimed invention in summarized form."<sup>9</sup> The brief summary may identify the invention's benefits and how they overcome preexisting problems in the field of art.<sup>10</sup>

¶12

¶11

Each of the previous sections provides support for the claimed invention, but it is the next section—the detailed description of the invention—that provides the most support for the claims. In this section, "the invention must be explained along with the

<sup>&</sup>lt;sup>1</sup> See 35 U.S.C. § 101 (2006).

<sup>&</sup>lt;sup>2</sup> See, e.g., Festo Corp. v. Shoketsu Kinzoku Kogyo Kabushiki Co., 535 U.S. 722, 730 (2002) ("The patent laws 'promote the Progress of Science and useful Arts' by rewarding innovation with a temporary monopoly.") (quoting U.S. CONST. art. I, § 8, cl. 8)).

<sup>&</sup>lt;sup>3</sup> See Nonprovisional (Utility) Patent Application Filing Guide, USPTO (January 2012), http://www.uspto.gov/patents/resources/types/utility.jsp.

 $<sup>^{4}</sup>$  Id.

 $<sup>\</sup>int_{c}^{5} Id.$ 

 $<sup>\</sup>int_{7}^{6} Id.$ 

<sup>&</sup>lt;sup>7</sup> See 37 C.F.R. § 1.84 (2011).

<sup>&</sup>lt;sup>8</sup> See Nonprovisional (Utility) Patent Application Filing Guide, supra note 3.

<sup>&</sup>lt;sup>9</sup> Id.

<sup>&</sup>lt;sup>10</sup> *Id*.

process of making and using the invention in full, clear, concise, and exact terms."<sup>11</sup> Most notably, this section must (1) enable a person of ordinary skill in the art to practice the invention, (2) provide a written description of what is being claimed, and (3) describe the best mode for practicing the invention.<sup>12</sup> As the U.S. Court of Appeals for the Federal Circuit pointed out, the "specification aids in ascertaining the scope and meaning of the claims inasmuch as the words of the claims must be based upon the description. The specification is, thus, the primary basis for construing the claims."<sup>13</sup>

¶13

The patent application concludes with a list of the claims. The patent claims' central function is to define the scope of legal protection that the government grants the inventor in return for her disclosure of the invention.<sup>14</sup> Therefore, the patent attorney must reduce the inventor's conception that has been described in a specification, sometimes hundreds of pages long,<sup>15</sup> to a numbered list of one-sentence claims that provide adequate legal protection for the invention.<sup>16</sup> In so doing, the attorney walks a tightrope as he attempts to draft claims that are simultaneously broad and narrow.

On the one hand, the attorney must ensure that the claims are broad enough to protect the inventor's intellectual property rights to the invention.<sup>17</sup> The broader an attorney drafts the claims, the more coverage the inventor has when suing third parties for infringing the patent. Therefore, broader claims provide the inventor with a more valuable patent.

¶15

¶16

¶14

On the other hand, excessively broad claims run a greater risk of being rejected by the PTO. The lack of specificity in broad claims provides patent examiners with more room for claim interpretation and a more expansive wealth of prior art that anticipate the claims. Thus, while broad claims are preferable to draft the most valuable patent to the inventor, attorneys must balance this interest with the need for drafting claims narrow enough to avoid an examiner's rejection at the PTO.<sup>18</sup>

Regardless of how broad the claims may be, their scope cannot extend beyond what is disclosed in the rest of the specification.<sup>19</sup> To satisfy this requirement, the claims simply "must find clear support or antecedent basis in the description so that the meaning of the terms in the claims may be ascertainable by reference to the description."<sup>20</sup> Furthermore, in drafting the claims, the patentee may be her own "lexicographer,"

<sup>&</sup>lt;sup>11</sup> Id.

<sup>&</sup>lt;sup>12</sup> See 35 U.S.C. § 112 (2006) ("The specification shall contain a written description of the invention, and of the manner and process of making and using it, in such full, clear, concise, and exact terms as to enable any person skilled in the art to which it pertains, or with which it is most nearly connected, to make and use the same, and shall set forth the best mode contemplated by the inventor of carrying out his invention.").

<sup>&</sup>lt;sup>13</sup> Standard Oil Co. v. Am. Cyanamid Co., 774 F.2d 448, 452 (Fed. Cir. 1985).

<sup>&</sup>lt;sup>14</sup> See Motion Picture Patents Co. v. Universal Film Mfg. Co., 243 U.S. 502, 510 (1917) (describing the interpretive rules used by the Court in interpreting patent law).

<sup>&</sup>lt;sup>15</sup> See Sean A. Pager, Patents on a Shoestring: Making Patent Protection Work for Developing Countries, 23 GA. ST. U. L. REV. 755, 778 (2007) (describing the technical complexity often associated with patents).

<sup>&</sup>lt;sup>16</sup> See MPEP § 608.01(m) (8th ed. Rev. 10, July 2010).

<sup>&</sup>lt;sup>17</sup> See Steven W. Lundberg et al., Crafting the Claims, in ELECTRONIC AND SOFTWARE PATENTS: LAW AND PRACTICE, § 6.02.C (Steven W. Lundberg et al. eds., 2d ed. 2005).

<sup>&</sup>lt;sup>18</sup> See id.

<sup>&</sup>lt;sup>19</sup> See MPEP § 608.01(i).

 $<sup>^{20}</sup>$  *Id*.

defining terms outside of their plain and ordinary meaning.<sup>21</sup> In so doing, the patentee may refer to elements disclosed in the specification using different terms in the claims.

¶17

Given these considerations, it is essential that one read the entire specification to gain an accurate understanding of the claimed invention. A third party must often read a specification multiple times to gain a thorough understanding of the claims.<sup>22</sup> The lax claim drafting regulations-specifically, for tying the claimed terms to their exact location in the specification—cause many of the current problems with the nation's patent system. Regulations linking the claimed terms with their precise definition will resolve many of the problems presented in patent examination and litigation.

## **B.** Patent Examination

- ¶18 Once the inventor and her attorney have completed drafting the patent application, they submit it to the PTO for review. A patent examiner knowledgeable in the invention's field of art reviews the application. The examiner must read the entire application and review the drawings.<sup> $23^{-1}$ </sup> Once the examiner has reviewed the entire specification to gain an understanding of the invention, he reads the claims, giving them "their broadest interpretation consistent with the specification."<sup>24</sup>
- Next, the examiner conducts a search of the prior art in an attempt to find ¶19 references that anticipate or obviate the claims.<sup>25</sup> This search includes patents, publications, and any other evidence showing that the invention was in the public domain before the application was filed or conceived. More likely than not, the examiner will find references that he believes can be used to reject the claims.<sup>26</sup> Once the search is complete, the examiner will draft an Office Action to the applicant explaining why the claims were rejected or why the patent was granted.<sup>27</sup>

¶20

The applicant has an opportunity to amend the claims to overcome the prior art rejections or can argue that the rejections are improper.<sup>28</sup> The examiner will receive the Office Action response from the applicant and perform a new prior art search.<sup>29</sup> The examiner will then send a second Office Action to the applicant similar to the first. This

<sup>&</sup>lt;sup>21</sup> See In re Bass, 314 F.3d 575, 577 (Fed. Cir. 2002) ("Words in a claim are to be given their ordinary and accustomed meaning unless the inventor chose to be his own lexicographer in the specification."); Teleflex, Inc. v. Ficosa N. Am. Corp., 299 F.3d 1313, 1325 (Fed. Cir. 2002) ("The patentee may demonstrate an intent to deviate from the ordinary and accustomed meaning of a claim term by including in the specification expressions of manifest exclusion or restriction, representing a clear disavowal of claim scope."). <sup>22</sup> See Pager, supra note 15, at 778.

<sup>&</sup>lt;sup>23</sup> See Rowe v. Dror, 112 F.3d 473, 480 (Fed. Cir. 1997) (Examiners have the "task of examining the entire patent disclosure to discern the meaning of claim words and phrases.").

<sup>&</sup>lt;sup>24</sup> In re Buszard, 504 F.3d 1364, 1366 (Fed. Cir. 2007); see also In re Yamamoto, 740 F.2d 1569, 1571 (Fed. Cir. 1984) (employing the specification analysis).

<sup>&</sup>lt;sup>25</sup> See 35 U.S.C. §§ 102, 103 (2006).

<sup>&</sup>lt;sup>26</sup> See Network Appliance, Inc. v. Sun Microsystems, Inc., No. C-07-06053, 2008 U.S. Dist. LEXIS 107840, at \*5-6 (N.D. Cal. Nov. 3, 2008) ("[T]he PTO almost always grants initial rejections . . . against all claims.").

<sup>&</sup>lt;sup>27</sup> See MPEP § 706 (8th ed. Rev. 10, July 2010) ("The goal of examination is to clearly articulate any rejection early in the prosecution process so that the applicant has the opportunity to provide evidence of patentability and otherwise reply completely at the earliest opportunity.").

<sup>&</sup>lt;sup>28</sup> Id. § 708. <sup>29</sup> Id.

process generally continues until the PTO grants the patent or the applicant abandons the application.

Two major problems have arisen from the PTO's current process for examining applications. First, the PTO faces a backlog of about one million patent applications.<sup>30</sup> This backlog has lengthened pendency to an average of over two years.<sup>31</sup> The backlog and pendency problem result in courts congested with low quality patent disputes. Second, examiners do not have enough time to gain a complete understanding of the claimed inventions. This leads to (a) examiners rejecting applications using references that do not read on the claims and (b) examiners allowing patents when a more thorough understanding of the claims would have led them to find a reference that rejects the claims.

The PTO's internal flaws are, in part, the cause of these problems. The average age of newly-hired examiners is around twenty-seven to twenty-eight years old.<sup>32</sup> These young examiners are generally on their first or second job and use the PTO as a docking point in their careers.<sup>33</sup> So, many of these new examiners only stay at the PTO for one to three years.<sup>34</sup> New hires generally spend their first eight months in a patent examining training program and do not examine their first application until their sixth month at the PTO.<sup>35</sup> Many of these examiners leave the PTO and are replaced by an influx of new examiners, who, in turn, leave the PTO after one to three years. Therefore, examiners with very little work experience, let alone patent examining experience, review many patent applications. Furthermore, a new examiner is often put in charge of an application reviewed by an examiner that left the PTO. The new examiner is forced to spend valuable examination time getting familiar with the application and prosecution history.

Although a supervisor reviews the junior examiner's Office Action and search history, the supervisor is under time constraints and cannot review all of the prior art noted by the junior examiner. Thus, many applications are left to an extremely inexperienced examiner's discretion to determine whether they are worthy of a patent.

Though not all examiners at the PTO are inexperienced, they all face the examination time constraint. On average, an examiner is expected to review an application within sixteen to seventeen hours.<sup>36</sup> This includes reading the application, searching the prior art, and drafting an Office Action. Because many of the examiners lack technical expertise in their field, much of their examination time is spent sifting through the applicant's documents and reading secondary sources to understand the art presented in the application. Furthermore, examiners often spread the sixteen to seventeen examination hours over three to four years in back and forth correspondence

506

¶23

¶24

¶22

<sup>&</sup>lt;sup>30</sup> See Beth Simone Noveck, Wiki Government: How Technology can Make Government BETTER, DEMOCRACY STRONGER, AND CITIZENS MORE POWERFUL 59 (2009); Barry Ashby, U.S. IP System Needs Improvement, INDUS. HEATING, July 1, 2007, at 14 (PTO backlog has increased over 500% in the last 10 years).

<sup>&</sup>lt;sup>31</sup> Steve Seidenberg, Novel Ideas: PTO Proposes a New Suite of Patent Products to Streamline Applications, INSIDE COUNS., Jan. 2007, at 22.

<sup>&</sup>lt;sup>22</sup> Sharon Barner, Strategies for the USPTO: Ensuring America's Innovation Future, 8 Nw. J. TECH. INTELL. PROP. 440, 444 (2010).

<sup>&</sup>lt;sup>33</sup> *Id.* <sup>34</sup> *Id.* 

<sup>&</sup>lt;sup>35</sup> *Id.* at 445.

<sup>&</sup>lt;sup>36</sup> John R. Thomas, Collusion and Collective Action in the Patent System: A Proposal for Patent Bounties, 2001 U. ILL. L. REV. 305, 314 (2001).

¶25

with the applicant.<sup>37</sup> Simply put, examiners are not given enough time to thoroughly review most patent specifications to gain an accurate understanding of the claims.

The PTO's problems come down to speed and quality. Critics of the current patent system desire a shorter pendency, which would diminish the application backlog, and to have the PTO issue higher quality patents. Given the PTO's internal flaws, coupled with the rapid increase of patent applications filed to the PTO, claim drafting reform would greatly benefit patent examiners and, in turn, the entire patent process. If examiners could more quickly determine the limitations of each claim, they would both spend less time reviewing excessive specifications and have more time to search for the most relevant prior art. In so doing, examiners would be able to reject patents that are anticipated or obviated by the prior art, thereby reducing the number of bad patents granted. However, under the current system, many bad patents are granted. This leads to unwanted effects in patent litigation—namely, rising litigation costs through time spent in claim construction and the emergence of patent trolls abusing the patent system.

# C. Patent Litigation

## 1. Claim Construction

Claim construction is the court's process of interpreting patent claims to determine their proper scope and meaning. As described above, the PTO must construe an applicant's patent claims to determine patentability in view of novelty, obviousness, enablement and written description.<sup>38</sup> Similarly, manufacturers and innovators may review and interpret the patent claims in order to determine how best to design around or improve upon the claimed invention.<sup>39</sup> Claim interpretation further affects patent licensing negotiations, as the value of patent licenses depends on patent claim scope.<sup>40</sup>

During patent litigation, claim construction serves the dual purpose of determining whether the defendant has infringed the patent and determining whether the patent is valid.<sup>41</sup> Before a court can determine whether the patent has been infringed, it must first determine the patent claim scope by construing the claims.<sup>42</sup> A validity analysis requires the court to compare the construed claims to the prior art as well as to the patent disclosure itself. Claim construction, therefore, is a critical factor in patent litigation and is often the first step in resolving patent disputes.<sup>43</sup>

¶28

¶27

¶26

In order to determine whether an accused action infringes the patent or if prior art invalidates the patent, the court must know what the claims in the patent mean. Courts generally give claim terms their plain and ordinary meaning.<sup>44</sup> This interpretation is

<sup>&</sup>lt;sup>37</sup> See Kristen Osenga, Entrance Ramps, Tolls, and Express Lanes—Proposals for Decreasing Traffic Congestion in the Patent Office, 33 FLA. ST. U. L. REV. 119, 130-31 (2005).

<sup>&</sup>lt;sup>3</sup> See Joseph Scott Miller, Enhancing Patent Disclosure for Faithful Claim Construction, 9 LEWIS & CLARK L. REV. 177, 192 (2005).

<sup>&</sup>lt;sup>39</sup> See Christopher A. Cotropia, Patent Claim Interpretation and Information Costs, 9 LEWIS & CLARK L. REV. 57, 63 (2005).

<sup>&</sup>lt;sup>40</sup> See Miller, supra note 38, at 199.

<sup>&</sup>lt;sup>41</sup> See Kimberly A. Moore, Are District Court Judges Equipped to Resolve Patent Cases?, 15 HARV. J.L. & TECH. 1, 2 (2001) ("[C]laim construction is the touchstone for any infringement or validity analysis."). <sup>42</sup> See Markman v. Westview Instruments, Inc., 52 F.3d 967, 976 (Fed. Cir. 1995) (en banc).

<sup>&</sup>lt;sup>43</sup> See Cotropia, supra note 39, at 74–75.

<sup>&</sup>lt;sup>44</sup> Mark A. Lemley, The Changing Meaning of Patent Claim Terms, 104 MICH. L. REV. 101, 102–03

supplemented by the patent's specification and the prosecution history;<sup>45</sup> it may also include the context of other claims in the same patent application.<sup>46</sup>

Courts do not always apply the plain and ordinary meaning to claim terms. If the disclosure provides specific definitions, the court will apply those definitions to the claim terms.<sup>47</sup> However, patentees are limited in their ability to be their own lexicographer. For instance, they cannot disclaim definitions or prior art from the claims.<sup>48</sup> Further, the court must always construe the claims in light of the prosecution history and prior art. Accordingly, courts will not construe claims to mean something that the PTO rejected or the patentee eliminated through amendments during patent prosecution.<sup>49</sup>

<sup>¶30</sup> If ambiguity persists after applying these techniques, the Federal Circuit has indicated that courts can rely on extrinsic evidence, such as technical dictionaries or expert testimony.<sup>50</sup> If a claim is still unclear after a court applies all of the above claim construction rules, it should construe the claim so as to be valid if possible.<sup>51</sup> Doing so usually results in the court applying a narrow claim construction.

Patent litigation is notoriously costly; some studies estimate that the median cost is as much as \$4 million for a case in which the stakes are between \$1 million and \$25 million.<sup>52</sup> A portion of this cost is attributable to time spent on claim construction.<sup>53</sup> To prepare for the *Markman* hearing at which the court considers evidence and arguments that it uses to construe the claims, the patentee will spend time carefully reviewing all prior art in order to propose a construction that avoids the prior art and encompasses the accused product.

¶32

¶33

¶31

¶29

The defendant will also review the prosecution history to determine what interpretations the patentee has disclaimed. In addition, the defendant will review the prior art in order to propose a construction that encompasses the prior art and avoids the accused product.<sup>54</sup> The *Markman* hearing and resulting claim construction ruling by the court is the most important part of most cases.<sup>55</sup>

After the court issues a claim construction ruling, the parties must proceed based on that ruling. Since claim construction is a legal question,<sup>56</sup> the Federal Circuit reviews a district court's claim construction de novo with no deference given to the lower court's factual findings.<sup>57</sup> If, as happens in a substantial percentage of all reported appeals, the Federal Circuit reverses the district court based on the claim construction ruling,<sup>58</sup> the

(2005).

<sup>46</sup> See id. at 1325.

<sup>56</sup> See Markman v. Westview Instruments, Inc., 517 U.S. 370, 388-89 (1996).

<sup>57</sup> See Cybor Corp. v. FAS Techs., Inc., 138 F.3d 1448, 1454 (Fed. Cir. 1998) (en banc).

<sup>&</sup>lt;sup>45</sup> Phillips v. AWH Corp., 415 F.3d 1303, 1321 (Fed. Cir. 2005) (en banc).

<sup>&</sup>lt;sup>47</sup> See id. at 1315–16, 1319.

<sup>&</sup>lt;sup>48</sup> See id. at 1316.

<sup>&</sup>lt;sup>49</sup> See Microsoft Corp. v. Multi-Tech Sys., Inc., 357 F.3d 1340, 1350 (Fed. Cir. 2004).

<sup>&</sup>lt;sup>50</sup> See Phillips, 415 F.3d at 1317–18.

<sup>&</sup>lt;sup>51</sup> See id. at 1327.

<sup>&</sup>lt;sup>52</sup> See Miller, supra note 38, at 198.

<sup>&</sup>lt;sup>53</sup> See Lee Petherbridge, Positive Examination, 46 IDEA 173, 186–87 (2006).

<sup>&</sup>lt;sup>54</sup> See generally Gretchen Ann Bender, Uncertainty and Unpredictability in Patent Litigation: The Time Is Ripe for a Consistent Claim Construction Methodology, 8 J. INTELL. PROP. L. 175, 210–11 (2001).

<sup>&</sup>lt;sup>55</sup> *See* Lemley, *supra* note 44, at 101–02.

<sup>&</sup>lt;sup>58</sup> See Kimberly A. Moore, Markman Eight Years Later: Is Claim Construction More Predictable?, 9 LEWIS & CLARK L. REV. 231, 239 (2005).

parties must repeat all of their trial preparation and, perhaps, even the trial. This is, at least in part, attributable to differing claim construction<sup>59</sup> standards and can substantially increase litigation costs.

2. Patent Trolls

The ambiguity of patent claims has contributed to the emergence of patent trolls. This group, often referred to as "non-practicing entities," acquires patents with no intention of practicing the invention.<sup>60</sup> Instead, the troll simply waits for a manufacturer to sufficiently commercialize a product that could arguably read on the troll's patent and then seeks to extract exorbitant licensing fees.<sup>61</sup> Patent trolls thrive in conditions where they can easily acquire bad patents, patent litigation costs are extremely high, and the risk to a defendant of losing a patent suit is potentially crippling.<sup>62</sup> As a result, U.S. companies face a plethora of patent suits brought by plaintiffs with arguably substandard patents.<sup>63</sup> In fact, a Boston University study has revealed that patent trolls have cost U.S. innovators \$500 billion in lost wealth from 1990 to 2010.<sup>64</sup>

¶35

¶34

The mere threat of litigation can be a powerful tool for the patent troll to force licensing or settlement agreements from profitable manufacturers that cannot afford to stop production of the potentially infringing device or process.<sup>65</sup> Consequently, the settlement or licensing fee is often extremely high, even when the asserted patent most likely would not read on the innovator's device or process.<sup>66</sup> Trolls can then use the fees obtained through licensing agreements to create a steady cash inflow to fund future legal threats. In this way, patent trolls create a disincentive to innovate and stifle research and development.<sup>67</sup>

¶36

Claim drafting reform would diminish the harmful effect of patent trolls on the patent system in at least two ways. First, clearly defined claims allow third parties to more accurately determine the patent scope. Presently, manufacturers sued by patent trolls have the option of settling a potentially meritless claim or continuing through the costly and uncertain nature of patent litigation and claim construction. Parties opt for settlement when they are both uncertain of the asserted claim scope and of how the court

<sup>&</sup>lt;sup>59</sup> See, e.g., Kimberly A. Moore, Judges, Juries, and Patent Cases—An Empirical Peek Inside the Black Box, 99 MICH. L. REV. 365, 377–78 (2000).

<sup>&</sup>lt;sup>60</sup> Gene Quinn, *In Search of a Definition for the Term "Patent Troll"*, IPWATCHDOG (July 18, 2010, 11:46 PM), http://ipwatchdog.com/2010/07/18/definition-patent-troll/id=11700/.

<sup>&</sup>lt;sup>61</sup> See Damien Myers, *Reeling in the Patent Troll: Was* eBay v. MercExchange *Enough?*, 14 J. INTELL. PROP. L. 333 (2007).

<sup>&</sup>lt;sup>62</sup> Gerard N. Magliocca, *Blackberries and Barnyards: Patent Trolls and the Perils of Innovation*, 82 NOTRE DAME L. REV. 1809, 1812 (2007).

<sup>&</sup>lt;sup>63</sup> See, e.g., Joe Brennan et al., *Patent Trolls in the U.S., Japan, Taiwan and Europe*, 13 CASRIP Newsletter (Center for Advanced Study & Research on Intellectual Property, Seattle, Wash.), Spring/Summer 2006, http://www.law.washington.edu/Casrip/Newsletter/default.aspx? year=2006&article=newsv13i2BrennanEtAl.

<sup>&</sup>lt;sup>64</sup> Karan Dhadialla, *Patent Trolls Under the Patent Reform Act*, BERKELEY TECH. L.J. BOLT (Oct. 15, 2011), http://btlj.org/2011/10/15/patent-trolls-under-the-patent-reform-act/.

<sup>&</sup>lt;sup>65</sup> *E.g.*, Myers, *supra* note 61, at 334.

<sup>&</sup>lt;sup>66</sup> *Id.* at 335.

<sup>&</sup>lt;sup>67</sup> Rajkumar Vaikhari, Note, *The Effect of Patent Trolls on Innovation: A Multi-Jurisdictional Approach*, 1 INDIAN J. OF INTELL. PROP. L. 64, 67 (2008), *available at* 

http://papers.ssrn.com/sol3/papers.cfm?abstract\_id=1320553&rec=1&srcabs=1314374.

will construe the claims. Rather than entering a lengthy and expensive litigation process in which they have little guidance as to how a court will construe the asserted claims, manufacturers enter settlement agreements with the trolls.

Manufacturers, then, are entering settlement agreements because they are cheaper than litigation costs and because the court could construe the claims broadly to hold the manufacturers liable for infringement. Thus, trolls are using the manufacturer's uncertainty as to how a court will interpret a needlessly ambiguous claim and fear of exorbitant litigation costs to extort settlement agreements. More clearly defined claims would significantly limit a troll's ability to extort funds from manufacturers because both manufacturers and courts would be able to identify a single patent scope. If the manufacturer's device or process reads on that scope, then he will likely opt for settlement. If, in the more likely case, the troll is asserting a patent that does not read on the manufacturer's device or process, the manufacturer can proceed through litigation and claim construction with confidence that the court will apply the same meaning to the claim terms and rule in the manufacturer's favor.

Secondly, more clearly defined claims will reduce the time courts spend in claim construction. An attenuated claim construction period leads to reduced litigation costs. With litigation costs diminished, a major concern for manufacturers faced with infringement suits from trolls is eliminated. Currently, however, the manufacturer might still be tempted to accept a settlement agreement if it requires the manufacturer to pay far less than it would in litigation, even if the manufacturer is confident that the court will rule in its favor. Reduced litigation costs through clearly defined claims incentivize manufacturers to challenge the troll's meritless claims through litigation rather than accepting unfavorable settlements.

¶39

¶37

This is not to say that more clearly defined claims would eliminate the troll's presence in the patent landscape altogether. Rather, regulations requiring applicants to draft clearly defined claims would limit the troll's harmful impact on the patent system. Unfortunately, the America Invents Act did not address the claim drafting reform necessary to fix our nation's patent system.

## **III. AMERICA INVENTS ACT**

<sup>¶40</sup> In an effort to overhaul the flawed patent system, Congress passed, and the President signed into law, the America Invents Act.<sup>68</sup> Congress has wrestled with this Act since 2005 to address issues in both patent prosecution and litigation. As described in greater detail below, the Act changes the filing system at the PTO, institutes new procedures for challenging patents, and creates a new fee collection structure for applications at the PTO.<sup>69</sup> Although the America Invents Act makes beneficial changes to the U.S. patent system, it does not reach the root of the problem at the claim drafting level.

¶41

Most notably, the America Invents Act moves U.S. patent law away from a "firstto-invent" system. Under this system, the courts and PTO granted patent rights to the first party to conceive of and reduce to practice the invention. Even if one party filed for

 <sup>&</sup>lt;sup>68</sup> Leahy-Smith America Invents Act, Pub. L. No. 112-29, § 6, 125 Stat. 284, 299 (2011).
 <sup>69</sup> Id

a patent before another, the latter would be entitled to the patent rights if he could prove that he was the first to conceive of the invention. If the two parties disputed who was the first to conceive of the invention, the parties would present evidence in court or interference proceedings.

¶42

¶43

¶44

For patent applications having an effective filing date on or after March 16, 2013, conception and reduction to practice are no longer relevant in patentability analysis. Instead, the U.S. will follow the system more consistently applied internationally—the "first-to-file" system.<sup>70</sup> This eliminates the need to hold interference or court proceedings to determine which inventor independently conceived of their invention within a span of a few weeks or months. The first-to-file system should therefore reduce both litigation costs and patent examination time. However, while the new rule is more straightforward than the first-to-invent rule, some argue it favors big businesses that have the money and lawyers to quickly file for patents over small businesses and entrepreneurs.<sup>71</sup> Still, the change is the most significant in the America Invents Act, and one that will at least moderately improve the U.S. patent system.

The Act also provides new ways for third parties to challenge bad patents through pre-issuance submissions<sup>72</sup> and post-grant review.<sup>73</sup> Pre-issuance submissions will allow third parties to provide the PTO with potentially invalidating prior art, but only while a patent application is pending.<sup>74</sup> Post-grant review will allow a third party to present legal challenges to a patent to the PTO, but only in the first nine months after the patent issues.<sup>75</sup> Both processes should have the intended effect of minimizing the number of bad patents the PTO issues without depleting judicial resources.

To take advantage of these changes, however, parties must constantly monitor the activity of the PTO. Critics argue that such legislation once again benefits big business with the resources to monitor activity within the PTO and only provides more jobs for patent attorneys rather than entrepreneurs.<sup>76</sup> Therefore, though pre-issuance submissions and post-grant review offer new avenues to challenge bad patents, they are unlikely to make serious improvement to the patent system unless the general public becomes more cognizant of the PTO's inner workings.

¶45

Many have argued that the best way to improve the quality of patents issued by the PTO is for Congress to provide more funding to the PTO to hire more examiners.<sup>77</sup> By hiring more examiners, the PTO could to reduce its application backlog. Currently, Congress controls the PTO's budget and sets its fees.<sup>78</sup> The America Invents Act, however, enables the PTO to set its own fees in an effort to improve its patent

<sup>&</sup>lt;sup>70</sup> *Id.* § 3.

<sup>&</sup>lt;sup>71</sup> See, e.g., Brad Plumer, Everything You Need to Know About Patent Reform in One Post, WASH. POST, Sept. 26, 2011, 5:30 PM, http://www.washingtonpost.com/blogs/wonkblog/post/everything-you-need-to-know-about-patent-reform-in-one-post/2011/09/06/gIQAOD4V7J\_blog.html.

<sup>&</sup>lt;sup>72</sup> Leahy-Smith America Invents Act § 8.

 $<sup>^{73}</sup>$  *Id.* § 6.

<sup>&</sup>lt;sup>74</sup> Id. § 8.

<sup>&</sup>lt;sup>75</sup> *Id.* § 6.

<sup>&</sup>lt;sup>76</sup> Timothy B. Lee, *Mostly Pointless Patent Reform Bill Goes to Obama for Signature*, ARS TECHNICA (Sept. 8, 2011, 4:48 PM), http://arstechnica.com/tech-policy/news/2011/09/mostly-pointless-patent-reform-bill-goes-to-obama-for-signature.ars.

<sup>&</sup>lt;sup>77</sup> See, e.g., Allen E. Hoover, Let's Run the PTO as a Business, 14 INTELL. PROP. TODAY 12, 27 (2007). <sup>78</sup> See, e.g., 35 U.S.C. § 41 (2006).

examination process.<sup>79</sup> However, Congress will continue to have some budgetary power and be able to appropriate funds that the PTO will place in escrow.<sup>80</sup> For this reason, critics question how much the Act will actually increase funding at the PTO to overhaul IT and hire more examiners.

¶46

¶49

The America Invents Act failed to address other areas of the patent system. The Act does nothing to limit patent damages by aligning them with any actual value of a patented invention. Similarly, patent trolls are not deterred from extorting more funds from innovators and manufacturers. Furthermore, although the Act makes beneficial changes to improve the patent system, it does so peripherally, without reaching the root of the problem: claim-drafting regulation.

### **IV. PROPOSED SOLUTION**

## A. Implementation

- ¶47 This paper makes a simple proposal to improve many flaws of the U.S. patent system. Inventors applying for a patent with the PTO should be required to submit a claim chart included in their application. This procedural alteration would enhance a third party's understanding of the invention's scope in a much more timely fashion than the present system. The change will improve patent examination quality at the PTO and reduce litigation costs spent in claim construction.
- ¶48 Parties generally draft claim charts in litigation to argue their position that a device or process does or does not infringe on the asserted claims. Therefore, the plaintiff will provide a broad definition of the claims in order to persuade the court that the defendant has infringed on the claim. Conversely, the defendant will provide a narrow interpretation to avoid infringement. Instead of courts continuing this time-consuming practice of requiring competing claim charts to determine an ex post definition of the claims, they should require the claim chart and associated definitions within the patent itself.

The claim chart included within the application would provide great benefits for patent examiners and those who must interpret the claims. As an example, consider U.S. Patent No. 7,269,636 (see *infra* Appendix). Claim 1 reads:

A method of operating a computer network to add function to a Web page comprising:

downloading said Web page at a processor platform, said downloading step being performed by a Web browser;

when said Web page is downloaded, automatically executing a first code module embedded in said Web page;

said first code module issuing a first command to retrieve a second code module;

<sup>&</sup>lt;sup>79</sup> Leahy-Smith America Invents Act § 10.

<sup>&</sup>lt;sup>80</sup> Id.

assembling in response to said issuing operation, said second code module having a service response;

said first code module issuing a second command to initiate execution of said second code module; and

initiating execution of said second code module at said processor platform in response to said second command.<sup>81</sup>

**1**50 This is the first of 29 claims that will legally define the patent scope. However, without more, it is almost impossible for a third party to determine the invention's scope from the language in Claim 1. To do so, the third party would have to meticulously examine the twenty pages of support in the highly technical specification. This would most likely require multiple readings of the specification while noting where each claim term is defined or described.

¶51

Claim 1 is not necessarily a poorly written claim, and its ambiguity is certainly not an anomaly in claim drafting. Patent drafting is a difficult process. It is a great skill for one to be able to transform each of the invention's features into words. Furthermore, as described earlier, those drafting the claims must balance the interests of using language narrow enough to avoid rejection by the PTO and broad enough to protect the inventor's intellectual property rights and ability to sue infringers. Claim 1 has achieved both goals. The patent has been issued and the claim's language is ambiguous and broad enough for the patentee to assert it against third parties performing a wide variety of processes.

¶52

CLAIM 1	SPECIFIC DEFINITION	EXAMPLE	PRIOR ART (OPTIONAL)
A method of operating a computer network to add function to a Web page comprising	"function, such as streaming media or other media services" – col. 5, l. 38-40 See Fig. 4 (111)	A method for adding to a web page, like Yahoo.com, a pop-up that looks like a radio and plays streaming music	U.S. Patent No. 5,796,952 – also includes a method within a computer network adding different functions to a web page col. 2, 1. 40-45
downloading said Web page at a processor platform, said	"Second processor platform 24 includes a CPU 40, a memory 42, input/output lines 44, an input device 46, such as a	Yahoo.com is downloaded by Internet Explorer at a personal	U.S. Patent No. 5,796,952 – web browser downloads a

I ABLE I
----------

to its definition within the specification, along with an example of the limitation:

Now, consider the proposed claim chart below, tying each of Claim 1's limitations

<sup>&</sup>lt;sup>81</sup> U.S. Patent No. 7,269,636 (filed July 1, 2003).

downloading step being performed by a Web browser	keyboard or mouse, a display device 48, such as a display terminal, and speakers 50." – col. 4, 1. 9-12 See Fig. 1 (24) "Web browser 52 is software which navigates a web of interconnected documents on the World Wide Web via Internet 28." – col. 4, lines 23-25 See Fig. 1 (52)	computer	web page at client col. 5, l. 12-16
when said Web page is downloaded, automatically executing a first code module embedded in said Web page	"First code module 36 executes enough functionality to act as a "bootstrap loader" in order to load second code module 90" – col. 5, 1. 9-11 See Fig. 1 (36) and Fig. 2	When Yahoo.com is downloaded at the personal computer a piece of code within Yahoo.com is executed to load a second piece of code	N/A
said first code module issuing a first command to retrieve a second code module	"A first command line (LINE NO. 1) 92 contains an exemplary initialization for a first command 93, i.e., a script, that will activate a Web address 94 for contacting server system 26 (FIG. 1) and call CGI program 84 into execution. In addition, first command line 92 communicates Web address 38 to server system 26 via a network connection 96 (FIG. 1) over Internet 28CGI program 84 initiates the downloading of second code module 90 to a second processor platform." – col. 5, 1. 14-24 See Fig. 2 (92, 93, 94)	The first piece of code within Yahoo.com loads the second piece of code by issuing command	N/A
assembling in response to	"Task 144 causes processor 62 (FIG. 2) to form a service	Once the command to	N/A

		1	
said issuing operation, said second code module having a service response	response indicating a denial of service. In a preferred embodiment, a desired service response is media appliance metaphor 111 functioning to provide streaming media, in this case music, along with Web page 34. However, with respect to task 144, the service response indicating denial of service may be the media appliance metaphor 111 having a slash through it. Alternatively, the service response may simply be an absence of any media appliance metaphor." – col. 7, 1. 60 – col. 8, 1. 1	retrieve the second piece of code is issued, the second piece of code is assembled to include the radio graphic for Yahoo.com	
said first code module issuing a second command to initiate execution of said second code module	See Fig. 11 (111) "Fourth command line 104 contains a second command 106 that initiates execution of second code module 90 that was downloaded to temporary memory 54 of second processor platform 24." – col. 5, 1. 30-35 See Fig. 2 (104)	The first piece of code within Yahoo.com issues a second command to initiate execution of the second piece of code	N/A
initiating execution of said second code module at said processor platform in response to said second command	See Fig. 3 (246, 248)	The second piece of code is executed and the radio graphic is displayed on Yahoo.com at the personal computer in response to the second command to initiate execution	N/A

¶53

As seen above, the first column displays Claim 1, with claim limitations separated by rows. The second column serves dual purposes—it provides support for the limitations in the specification and, more importantly, defines certain claim terms using the specification. Notice that not all terms from column 1 are defined in column 2. Only those terms for which the applicant was the lexicographer are defined. All other terms should be given their plain and ordinary meaning.

Take the limitation recited in row 1 as an example. The limitation is "A method of operating a computer network to add function to a Web page comprising." The only term in this limitation that is described in the specification beyond its plain and ordinary meaning is "function." Therefore, the definition from the specification for "function" is quoted verbatim in column 2. Further, the inventor cites the quotation by column and line number to allow claim chart readers to quickly locate the definition in the specification.

The second column also cites relevant figures representing the claim limitation. This is another aid to help readers more quickly ascertain the claim's scope. A representative figure may not always be available, but when one exists, the inventor should similarly cite it in the claim chart. Looking again at row 1, the citation reads "See Fig. 4 (111)," meaning element 111 within Figure 4.

The first two columns are fairly standard for claim charts. Most claim charts separate claim limitations in a manner similar to column 1. Column 2 generally recites a portion of a specification that one can interpret to read on the claim limitation. However, the specification in other claim charts is usually one of a prior art reference used to invalidate the patent. The proposed claim chart, instead, cites the asserted patent's specification.

The final two columns are unique to the proposed claim chart. Column 3 provides a "real world" example of the claim limitation. This column's purpose, similar to the first two, is to provide the reader with a quicker, more thorough understanding of the claim. The example provided for row 1 is "A method for adding to a web page, like Yahoo.com, a pop-up that looks like a radio and plays streaming music." A reader, after reviewing column 3, now has a clear idea of what the first claim limitation was attempting to convey.

The first claim limitation is not exclusively referring to radio graphics that play streaming music. The scope goes further than that. Therefore, examples listed in column 3 of the claim chart *will not* limit the invention's scope. Instead, applicants should recognize that they are simply providing one of the possibly many embodiments of the invention. Still, a real world example of the embodiment described in layman's terms will give the patent reader a quicker understanding of the limitation and the ability to envision similar embodiments.

¶59

**¶5**4

¶55

¶56

¶57

¶58

Ideally, the PTO will require the claim chart as a section of the application after the "Detailed Description of the Invention" and before the claims. This claim chart would only include the first three columns. However, the PTO could instead require the claim chart to be a separate form that the applicant submits to the PTO. The examiner would then receive the application along with the claim chart form including column 4. If the examiner finds a prior art reference that reads on the claim limitation, then she would cite that portion of the reference in column 4. The applicant would receive the updated claim chart along with, or in lieu of, the Office Action rejecting the application.

¶60

The claim chart above was created for independent Claim 1. In some cases, the dependent claims may be self-explanatory and a separate claim chart for each claim may be excessive. Therefore, applicants do not necessarily need to submit charts for all the

claims. Rather, the PTO could require claim charts for all independent claims and make them optional for dependent claims.

# B. Benefits

- **1** Compare Claim 1 alone with the sample claim chart, and the benefit to this paper's proposal becomes apparent. Third parties reviewing the claim for the first time will more quickly understand its scope after reading the claim chart. After reading the claim alone, a third party would have no clue what the inventor meant by "function" or "service response," for example. The reader could gain an understanding of the claim by reviewing the specification and drawings. However, this is an arduous, time-consuming process. The claim chart does the work for the reader so he can quickly and easily access definitions and examples of the claim terms.
- 162 Employing the claim chart within the patent application should be a minor modification for the patent applicant. A patent applicant is already required to support each claim element in the specification. However, currently, applicants have very lax regulations for tying their claim terms to the specification. So, applicants or their attorneys can draft very long and dense specifications and use ambiguous terms in the claims that third parties could reasonably interpret in a variety of ways from the specification. This is especially beneficial when the PTO construes the claims narrowly, thereby avoiding prior art rejection, and the patentee then asserts the claims in an infringement suit as broadly as possible.
- <sup>¶63</sup> Although prosecution history estoppel prevents applicants from limiting claim scope in prosecution and then expanding it in litigation, the estoppel only applies when the applicant expressly limited the scope in prosecution.<sup>82</sup> If the patent examiner reviewing the application interprets the claims narrowly, prosecution history estoppel does not apply. Examiners are taught to give claim terms their "broadest reasonable interpretation," but given the ambiguity of the claim terms in view of the specification, examiners overlook prior art references that can be used to reject a broad claim. Certainly, the examiners' stringent time constraint makes it even more difficult to review the application and search for relevant prior art references to reject it in an Office Action. The PTO and U.S. government should recognize the PTO's internal flaws and adapt claim-drafting regulation to ease the PTO's burden.

¶64

The claim chart forces the applicant to define the claim terms with clarity. An applicant's focus will no longer be on the narrow/broad art of claim drafting. Ambiguous claim terms will lose their ability to transform between prosecution and litigation. Instead, claims will be easily understandable, and patents will be granted on their merits. Applicants may still be their own lexicographers, but the new terms must be defined in the claim chart. Otherwise, they will be given their plain and ordinary meaning.

The claim chart's benefit to patent examiners is tremendous. With less than eighteen hours on average to examine an application, it is unreasonable to expect a patent examiner to review and understand entire applications, let alone to find the most pertinent prior art. The time the examiner saves by reviewing the claim chart and the clarity he gains from the chart's definitions and examples provide him with extra valuable hours to

517

<sup>&</sup>lt;sup>82</sup> See Phillips v. AWH Corp., 415 F.3d 1303, 1317–18 (Fed Cir. 2005) (en banc).

search relevant prior art that might be used to reject the claims. This results in the PTO issuing fewer bad patents.

¶66

With fewer bad patents in the market, needless patent suits will be diminished. This is particularly true for patent trolls. Patent trolls thrive in conditions in which litigation is lengthy and expensive and in which they can essentially gamble on the chance that the court will construe ambiguous claim terms in their favor for exorbitant damages recovery. Trolls use these conditions to extort settlements from manufacturers.

The proposed claim chart adjusts these conditions by removing the claims' ambiguity. This has the positive benefit of reducing litigation, or more specifically claim construction, and the associated litigation costs. Further, the manufacturer's concern that the courts may read the claims broadly enough to encompass the alleged infringement is eliminated because all relevant parties will have the single patent scope at their convenience within the claim chart. Consequently, the proposed claim chart reduces the troll's incentive to threaten bad faith litigation in an attempt to extort settlement agreements.

This paper's proposal will drastically reduce the preparation time, and associated attorney's fees, for *Markman* hearings because parties will no longer need to provide their own claim charts. Rather than spending months submitting competing claim charts to the court and to one another, the parties will simply refer to the claim chart presented in the patent. The court will then define each limitation as it is listed in column 2 of the chart. If the patentee did not include a definition in the chart, the court will give the limitation its plain and ordinary meaning.

The proposal does not eliminate the court's need for *Markman* hearings. Instead, the proposal reduces litigants' preparation time and the hearing's length, which can be up to six months.<sup>83</sup> Parties in litigation will not need to pay fees as their attorneys draft charts in an attempt to identify the most beneficial claim construction. The proposal provides the courts and all other interested parties with the claim construction. Parties will now use patent litigation, as they should, arguing that the defendant's device or process does or does not read on the asserted claims, not arguing what those claims mean.

¶70 As previously discussed, the claim chart will be a tremendous aid for examiners reviewing patent applications at the PTO. This, in turn, will reduce the number of bad patents that the PTO issues. Nevertheless, the PTO will still issue a number of patents on which a prior art reference already reads. When plaintiffs assert these patents in infringement suits, the defendants often counter with invalidity contentions.

Through invalidity contentions, defendants compare each limitation of the asserted claims to the prior art to show why the claims are invalid. Just as the proposed chart aids the court in its claim construction, it further aids the court in its invalidity analysis. Specifically, in cases in which the prior art reference is a patent or published application, the court can compare the claim charts within those references with the claim chart included with the asserted patent to determine whether it should invalidate the claims. Currently, both parties submit their own claim charts in litigation to argue whether the prior art reference reads on the asserted claims. However, the proposed claim chart will, once again, provide the court with an unbiased, previously supplied definition of the

¶67

¶69

¶68

<sup>&</sup>lt;sup>83</sup> Gerald J. Flattmann, Jr., Anatomy of a Patent Infringement Case, 825 PLI/PAT 71, 85 (2005).

relevant claim limitations. Accordingly, the proposed claim chart will aid the court in its invalidity analyses.

# V. CONCLUSION

The current regulations that allow patentees to draft malleable claims that can change depending on a party's interest are at the root of the nation's patent system problems. This paper has offered a proposal to reform patent law by requiring patent applicants to clarify their claim limitations. Specifically, the PTO should require applicants to submit a claim chart defining each claim element and to link it to the specification along with a real world example of the claim limitation.

¶73 If implemented, the proposal will drastically improve the PTO's patent examination quality. Rather than scouring the specification for support in understanding the claim terms, the examiner can quickly determine the metes and bounds of the invention. Therefore, examiners can spend less time reviewing each application and make a significant dent in the current backlog. Furthermore, a quicker understanding of the claims allows examiners to spend more time searching for relevant prior art—time that they would have before spent interpreting the claims.

¶74 Similarly, the proposal will diminish patent litigation costs because courts will have to spend less time in claim construction. The America Invents Act addressed many areas of patent law in need of reform. However, these changes failed to address the greatest problem with our nation's patent law—the claims. This paper's proposal offers tremendous improvements to U.S. patent law at almost negligible cost.

### APPENDIX



### (12) United States Patent McCollum et al.

(54) METHOD AND CODE MODULE FOR ADDING FUNCTION TO A WEB PAGE

- (75) Inventors: Charles P. McCollum, Phoenix, AZ (US); Andrew L. Burgess, Jr., Desert Hills, AZ (US)
- (73) Assignee: Modavox, Inc., Phoenix, AZ (US)
- (\*) Notice: Subject to any disclaimer, the term of this patent is extended or adjusted under 35 U.S.C. 154(b) by 721 days.

This patent is subject to a terminal disclaimer.

- (21) Appl. No.: 10/612,480
- (22) Filed: Jul. 1, 2003

### (65) Prior Publication Data

US 2004/0006605 A1 Jan. 8, 2004

### Related U.S. Application Data

- (63) Continuation of application No. 09/429,357, filed on Oct. 28, 1999, now Pat. No. 6,549,691.
- (51) Int. Cl. *G06F 15/16* (2006.01) *G06F 15/173* (2006.01)
- (52) U.S. Cl. 709/218; 709/203; 709/217; 709/219; 709/223; 709/224; 709/225; 709/227;
- (58) Field of Classification Search 709/228; 709/228; 709/217, 218, 219, 223, 224, 225, 227, 228, 709/217, 218, 219, 223, 224, 225, 227, 228,
- 709/217, 218, 219, 223, 224, 225, 227, 228, 709/229 See application file for complete search history.

exe appreciation the test compare search month

### (56) References Cited

### U.S. PATENT DOCUMENTS

5,796,952 A \* 8/1998 Davis et al. ..... 709/224

5,845,075 A 12/1998 Uhler et al. 5,903,727 A 5/1999 Nielsen 6,009,410 A 12/1999 LeMole et al. 6.112.240 A 8/2000 Pogue et al. 10/2000 Fields et al. 6,128,655 A 6,212,564 B1 4/2001 Harter et al. 6,317,761 B1 11/2001 Landsman et al. 6.327.609 B1 12/2001 Ludewig et al. 6,401,134 B1 6/2002 Razavi et al. 6,415,319 BI 7/2002 Ambroziak 2005/0108626 A1\* 5/2005 Ong ...... .. 715/511

US 7.269,636 B2

\*Sep. 11, 2007

\* cited by examiner

(10) Patent No.:

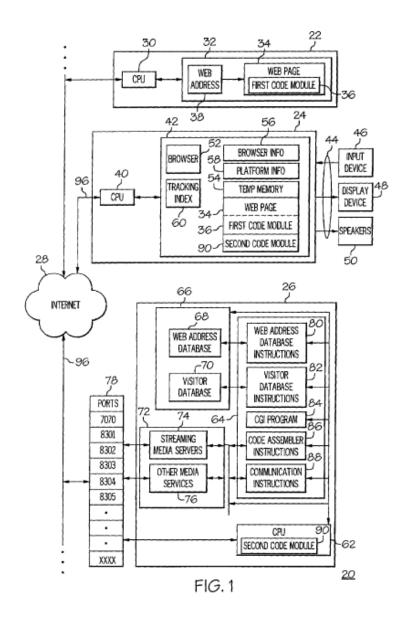
(45) Date of Patent:

Primary Examiner—Nathan J. Flynn Assistant Examiner—Ashok Patel (74) Attorney, Agent, or Firm—Jordan M. Meschkow; Lowell W. Gresham; Charlene R. Jacobsen

(57) ABSTRACT

A computer network (20) includes a first processor (22) for maintaining a Web page (34) having an embedded first code module (36) and accessible through a Web address (38). A second processor (24) supports a Web browser (52) for downloading the Web page (34) and executing the first code module (36). When executed, the first code module (36) issues a first command (93) to retrieve a second code module (90) from a server system (26). The server system (26) includes a database (68) having a service response (162, 176, 186) associated with the Web address (38). A processor (62) assembles the second code module (90) having the service response (162, 176, 186). When the second code module is retrieved, the first code module (36) issues a second command (106) to initiate execution of the second code module (90) to provide added function to the Web page (34).

### 29 Claims, 11 Drawing Sheets



U.S. Patent

Sheet 1 of 11

US 7,269,636 B2

U.S. Patent Sep. 11, 2007 Sheet 2 of 11 US 7

US 7,269,636 B2

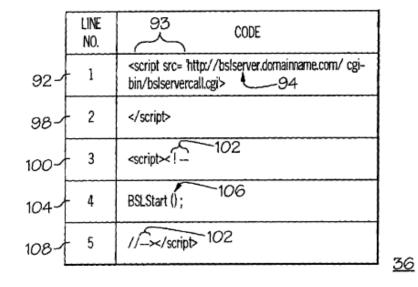


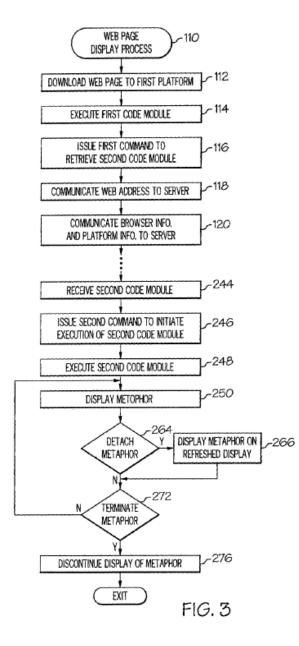
FIG. 2

# U.S. Patent

Sep. 11, 2007

Sheet 3 of 11

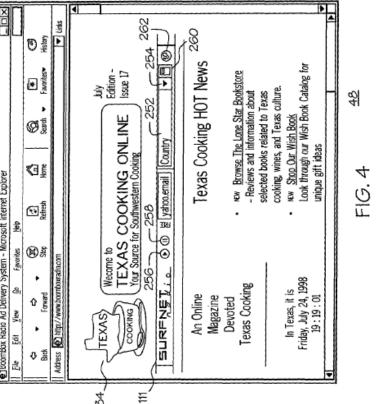
US 7,269,636 B2

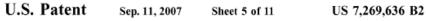


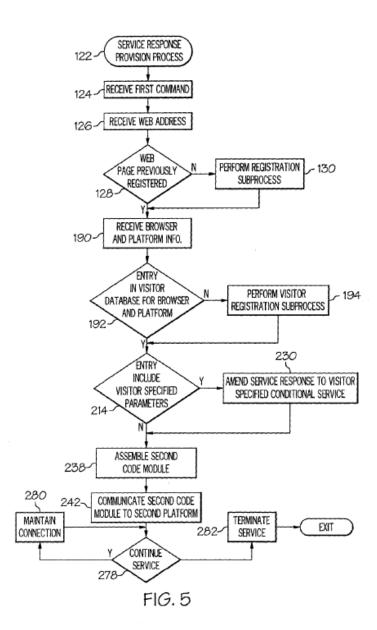
US 7,269,636 B2

ы 202 Links 200 © ∰ Þ 6 exas Cooking HOT News Kew Stop Our Wish Book Look through our Wish Book Catalog for unique gift ideas July Edition -Issue 17 Favoritees 0 KEW Browse The Lone Star Bookstore cooking, wines, and Texas culture. 48 - Reviews and information about selected books related to Texas 252 TEXAS COOKING ONLINE Your Source for Southwestern Cooking Ø ① [2] [Country] <∎§ E> BoomBox Radio Ad Delivery System - Microsoft Internet Explorer ۲. ال - 258 . 휡 88 Favorites scome to 256-SURFNET In Texas, it is Friday, July 24, 1998 19 : 19 : 01 Texas Cooking ෂ An Online Magazine Devoted ŵ View ٠ e) Mthr 茵, \$ ₿ Address Ľ, 2 Ē

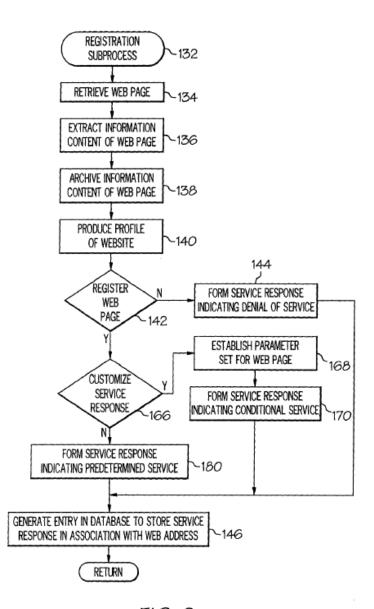
U.S. Patent Sep. 11, 2007 Sheet 4 of 11







US 7,269,636 B2



U.S. Patent Sep. 11, 2007 Sheet 6 of 11

FIG. 6

526

U.S. Patent

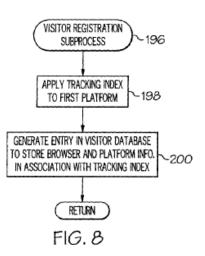
Sep. 11, 2007 Sheet 7 of 11

US 7,269,636 B2

	150 2	152	154 2		
	WEB ADDRESS FIELD	PROFILE FIELD	SERVICE RESPONSE	Parameter set Field	-156
158-2	URL 1 160-	RECREATION/ GOLF	(DENIAL OF 176 SERVICE	DENIAL CONTENT	164
172-2-	URL 2 1741	TEXAS	CONDITIONAL	(Including URL 5)	- 178 -240
182-2	URL 3 184	WEDDING	(PREDETERMINED 186 SERVICE	PREDETERMINED CONTENT	-188
38√ 232-2	URL 4	FCOTBALL 234 176-	(PREDETERMINED SERVICE (FLAG- CONDITIONAL SERVICE FOR TRACKING INDEX 60)	PREDETERMINED Content ~236	-188
	:		:		
	URL n				

FIG. 7

<u>68</u>



Sheet 8 of 11

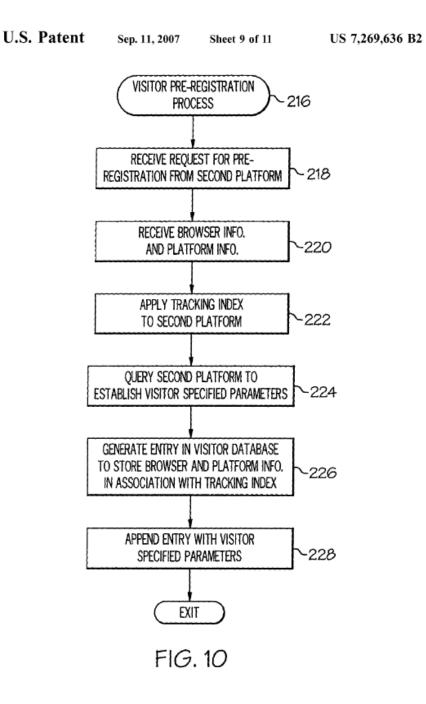
US 7,269,636 B2

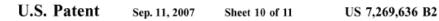
<u>70</u>

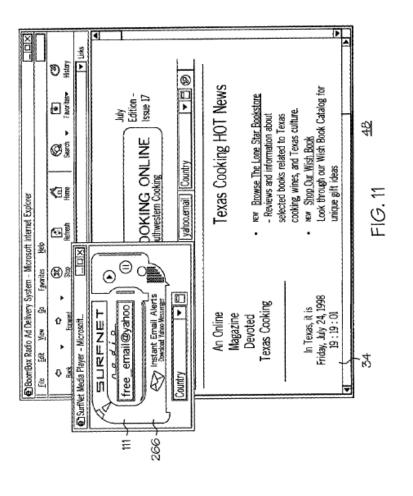
U.S. Patent Sep. 11, 2007

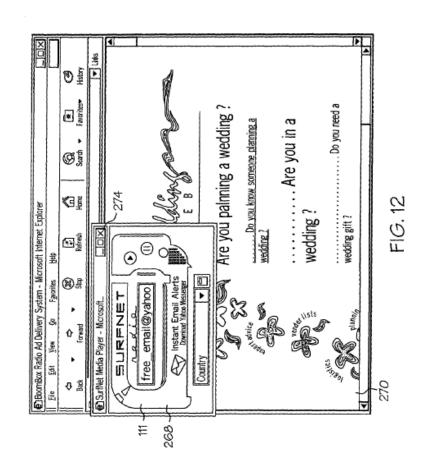
	202	204	206		
210	TRACKING	BROWSER	PLATFORM	VISITOR PREFERENCES	-208
60-	SECOND - PLATFORM	BROWSER INFO	PLATFORM INFO	VISITOR SPECIFIED PATAMETER SET	~212
00		56	58		

FIG. 9









### US 7,269,636 B2

#### 1 METHOD AND CODE MODULE FOR ADDING FUNCTION TO A WEB PAGE

#### RELATED INVENTION

The present invention is a continuation of "Method And System For Adding Function To A Web Page," U.S. patent application Ser. No. 09/429,357, filed 28 Oct. 1999, now U.S. Pat. No. 6,594,691 which is incorporated by reference herein.

### TECHNICAL FIELD OF THE INVENTION

The present invention relates to the field of computer networks. More specifically, the present invention relates to 1 methods and systems for adding function to Web pages that are accessible through the Internet.

### BACKGROUND OF THE INVENTION

The worldwide network of computers commonly referred to as the "Internet" has seen explosive growth in the last several years. The Internet is expected to evolve with the adaptation of new forms of interactive technology applied to the basic Internet infrastructure which consists of many elements, not the least of which are the Web browser and Web page.

Groups of Web pages, forming Web sites, are evolving to a high level of sophistication at an staggering rate. Small to large corporations are taking advantage of this trend, and electronic commerce (E-Commerce), that is, business transactions taking place over the Internet is advancing at a rapid pace. It is highly desirable for those who would like to carry out commerce on the Internet to have a very sophisticated Web site that can perform numerous functions and services to an increasingly sophisticated class of Web site visitors. Such Web sites may desirably include such information services as searchable databases for price, stock, shipping, etc.; product information; competitive comparisons, and so forth.

In order for such information services to be successfully communicated to potential customers, it is imperative to garner the interest of large numbers of Internet users. As with more traditional forms of commerce, advertising plays an important role in attracting customers. Accordingly, what is needed is economical, yet effective, advertising and publicity in order to attract the interest of Internet users.

A recent advance in Web site technology is the addition of streaming media, as well as other more sophisticated functional enhancements, to Web sites. The concept of streaming media is defined broadly as audio and video being delivered to a Web site visitor in packets over the Internet. The streaming media can be delivered so quickly that audio sounds and/or graphic images can be heard and seen almost immediately, comparable in quality to commercial, overthe-air radio or television. Some examples of streaming media include banners, informational feeds using a "marquee", audio based commercials, and so forth.

Unfortunately, it is expensive to add such enhancements to Web sites. Bandwidth costs for delivering streaming 6 media may be prohibitively expensive. In addition, there are problems associated with the complexity of producing the streaming media that is to be "broadcast" over the Web sites, and licensing of the streaming media if it is proprietary.

A typical example of adding function to a Web site is the 65 addition of an "affiliate" program. An affiliate program, provided by a third party may be desired by the Web site 2

developer to add functionality to their Web site for the purpose of enhancing the appeal of the site or for revenue sharing in which they will receive a percentage of sales. In order to obtain such an affiliate program, the Web site developer may be required to register with the supplier of the affiliate program in order to obtain and execute the affiliate program in connection with his/her Web site. Unfortunately, such a registration process typically requires the Web site developer to fill out lengthy on-line electronic forms. Such forms may be cumbersome and so frustrating, that filling out such forms leads to their abandonment on the part of the Web site developer. If the Web site developer must then wait for the implementing code for the affiliate program to be e-mailed to him/her. Once the Web site developer receives the implementing code, the code is then copied and pasted onto the HyperText Markup Language (HTML) for the Web site where desired.

Unfortunately, universal capability with the Web browsers that subsequently access the Web site with the enhanced function provided by the affiliate program is limited. That is, even though a Web site developer has successfully added the implementing code for the affiliate program, all Web browsers accessing the Web site may not be able to interpret the affiliate program and the Web site visitor may not be able to experience the added function.

#### SUMMARY OF THE INVENTION

Accordingly, it is an advantage of the present invention that a method and system for adding function to a Web page are provided.

It is another advantage of the present invention that a method and system are provided that are compatible with Web browsers which adhere to the standards for HyperText Transfer Protocol (HTTP).

It is another advantage of the present invention that a method and system are provided that add function to a Web page through an easily distributed software code module.

It is yet another advantage of the present invention that a method and system are provided that deliver services by client demand that are specific to predetermined parameters.

The above and other advantages of the present invention are carried out in one form by a method of operating a computer network to add function to a Web page. The method calls for downloading the Web page at a processor platform. When the Web page is downloaded, automatically executing a first code module embedded in the Web page. The first code module issues a first command to retrieve a second code module, via a network connection, from a server system, and the first code module issues a second command to initiate execution of the second code module at the processor platform.

The above and other advantages of the present invention are carried out in another form by a computer readable code module for adding function to a Web page. The code module is configured to be embedded in the Web page which is generated in a HyperText Markup Language (HTML), and is configured for automatic execution when the Web page is downloaded to a client machine supporting a graphical user interface and a Web browser. The computer readable code module includes means for communicating a Web address of the Web page to a server system via a network connection to initiate a download of a second computer readable code module to the client machine. The computer readable code module to the client machine. The computer readable code module further includes means for communicating first information characterizing said Web browser to said server

### US 7,269,636 B2

40

and means for communicating second information characterizing said client machine to said server. In addition, the computer readable code module includes means for initiat ing execution of said second computer readable code module following the download of the second computer readable code module and means for providing a comment tag informing the Web browser to ignore the initiating means

3

#### BRIEF DESCRIPTION OF THE DRAWINGS

A more complete understanding of the present invention may be derived by referring to the detailed description and claims when considered in connection with the Figures. wherein like reference numbers refer to similar items throughout the Figures, and:

FIG. 1 shows a block diagram of a computer network in accordance with a preferred embodiment of the present invention;

FIG. 2 shows an exemplary computer readable code module in accordance with the preferred embodiment of the present invention;

FIG. 3 shows a flow chart of a Web page display process. FIG. 4 shows an electronic display presenting a Web page

including a media appliance metaphor, FIG. 5 shows a flow chart of a service response provision 25

process FIG. 6 shows a registration subprocess of the service

response provision process; FIG. 7 shows a Web address database generated by a

server system of the computer network; FIG. 8 shows a visitor registration subprocess of the

service response provision process; FIG. 9 shows a visitor database generated by the server

system of the computer network;

FIG. 10 shows a visitor pre-registration process performed prior to the Web page display process of FIG. 3

FIG. 11 shows the electronic display presenting the media appliance metaphor detached from the Web page; and FIG. 12 shows the electronic display presenting another

Web page including the media appliance metaphor.

### DETAILED DESCRIPTION OF THE PREFERRED EMBODIMENTS

FIG. 1 shows a block diagram of a computer network 20 4 in accordance with a preferred embodiment of the present invention. Computer network 20 includes a first processor platform 22, a second processor platform 24, and a server system 26. First processor platform 22, second processor platform 24, and server system 26 are connected together via a network 28. In a preferred embodiment, network 28 is the Internet. However, network 28 can also represent a LAN, a WAN, a wireless cellular network, or a combination of a wireline and wireless cellular network. It should be readily apparent to those skilled in the art that computer network 20 also includes many more processors and server systems which are not shown for the sake of clarity.

First processor platform 22 includes a central processing unit (CPU) 30 and a memory 32. Memory 32 includes a Web page 34 in which a first code module 36 is embedded. A Web address 38 in memory 32 is associated with Web page 34. In a preferred embodiment, Web page 34 is generated in HyperText Markup Language (HTML). HTML is the authoring software language used on the Internet's World Wide Web for creating Web pages. Web address 38 is a Universal Resource Locator (URL),

or a string expression used to locate Web page 34 via

network 28. It should be readily apparent to those skilled in the art that first processor platform 22 also includes additional components such as input/output lines, a keyboard and/or mouse, and a display terminal which are not shown for the sake of clarity. In addition, memory 32 also contains additional information, such as application programs, operating systems, data, etc., which also are not shown for the sake of clarity.

4

Second processor platform 24 includes a CPU 40, a memory 42, input/output lines 44, an input device 46, such as a keyboard or mouse, a display device  $48,\ {\rm such}$  as a display terminal, and speakers  $50.\ {\rm Memory}\ 42$  includes Web browser software 52 and a temporary memory 54. A first portion of memory 42 is designated for browser information (BROWSER INFO.) 56, and a second portion of memory 42 is designated for platform information (PLATFORM INFO.) 58. In addition, a third portion of memory 42 is designated for a tracking index 60, or cookie, which will be discussed in detail below. Those skilled in the art will understand that memory 42 also contains additional information, such as application programs, operating systems, data, etc., which are not shown in FIG. 1 for the sake of clarity.

Web browser 52 is software which navigates a web of interconnected documents on the World Wide Web via Internet 28. When a Web site, such as Web page 34, is accessed through Web address 38, Web browser 52 moves a copy of Web page 34 into temporary memory 54. Web wser 52 uses HyperText Transfer Protocol (HTTP) for communicating over Internet 28. In a preferred embodiment, Web browser 52 supports the HyperText Markup Language 1.0 and the Javascript 1.0 standards, such as Netscape 2.0 and above, Internet Explorer 3.0, and above, and the like. Browser information 56 is information specific to Web

browser 52. Browser information 56 includes, for example, make and version of Web browser 52, what plug-ins are currently present, and so forth. Platform information 58 is information specific to second processor platform 24. Platform information 58 includes, for example, make and version of platform 24, make and version of the operating system operating on platform 24, and so forth.

Server system 26 includes a processor (CPU) 62, a memory 64, a database structure 66 having a Web address database 68 and a visitor database 70, and a server structure 72 for accommodating streaming media servers 74 and other media servers 76. Ports 78 are in communication with server structure 72 and Internet 28 and are used by the Transmission Control Protocol/Internet Protocol (TCP/IP) transport protocol for providing communication across interconnected networks, between computers with diverse hardware architectures, and with various operating systems. Memory 64 includes Web address database instructions

80, visitor database instructions 82, a common gateway interface program 84, code assembler instructions 86, and communication instructions 88. Web address database instructions 80 are executed by processor 62 for maintaining and accessing Web address database 68. Likewise, visitor database instructions 82 are executed by processor 62 for maintaining and accessing visitor database 70. CGI interface program 84 executes functions at server system 26 including among other things, checking if Web site 34 is registered Code assembler instructions 86 are executed by processor 62 to assemble a second code module 90 which is subsequently communicated to second processor platform 24 through the execution of CGI interface program 84 and communication instructions 88. Second code module 90 is communicated from ports 78 over Internet 28 and downloaded to temporary memory 54 at second processor platform 24.

[2013

### US 7,269,636 B2

#### 5

FIG. 2 shows an example format of first code module 36 in accordance with the preferred embodiment of the present invention. First code module 36 is generated in HTML and embedded in the HTML of Web page 34 (FIG. 1) when a Web page developer designs Web page 34. In a preferred embodiment, first code module 36 is generally distributable. That is, first code module 36 may be distributed via Internet 28, and copied and pasted into a Web page during Web page development. First code module 36 executes enough functionality to act as a "bootstrap loader" in order to load second code module 90 (FIG. 1) into temporary memory 54 (FIG. 1) of second processor platform 24 (FIG. 1) for subsequent execution.

A first command line (LINE NO. 1) 92 contains an exemplary initialization for a first command 93, i.e., a script, <sup>15</sup> that will activate a Web address 94 for contacting server system 26 (FIG. 1) and calls CGI program 84 into execution. In addition, first command line 92 communicates Web address 38 to server system 26 via a network connection 96 (FIG. 1) over Internet 28. CGI program 84 executes multiple <sup>20</sup> functions at server system 26. For example, CGI program 84 checks to see whether or not Web page 34 is registered. In addition CGI program 84 initiates the downloading of second code module 90 to second processor platform 24. A second command line (LINE NO. 2) 98 terminates the script <sup>25</sup> started in first command line 92.

A third command line (LINE NO. 3) 100 starts a new script. Third command line 100 also contains a comment tag 102 used to allow Web browser 52 to ignore a fourth command line (LINE NO. 4) 104. Fourth command line 104 contains a second command 106 that initiates execution of second code module 90 that was downloaded to temporary memory 54 of second processor platform 24. A fifth command line 108 terminates comment tag 102 and terminates the script begun on third command line 100.

FIG. 3 shows a flow chart of a Web page display process 110. Web page display process 110 is performed by second processor platform 24 to add function, such as streaming media or other media services to Web page 34 when downloaded to second processor platform 24.

With reference to FIG. 4, FIG. 4 shows display device 48 (FIG. 1) presenting Web page 34 with added function, namely with the added function of a media appliance metaphor 111 in response to the activities carried out in  $_{45}$  connection with Web page display process 110.

Media appliance metaphor 111 is a software device that exists in the realm of electronic communication and has a counterpart in the real world. When displayed with Web page 34 on display device 48 of second processor platform 24, media appliance metaphor 111 is a graphic representation of something that looks and behaves like a media appliance. In the exemplary embodiment, media appliance metaphor 111 represents a radio image. Other examples of media appliance metaphors include television images, computer images, computer game toy images, and so forth. When applied to Web page 34, media appliance metaphor 111 gives the visitor to Web page 34 the impression that they already know how to use the device because it looks and acts like something that they are already familiar with.

Metaphors take any form desired for which practical programming constraints can be met. This includes, but is not limited to interactive video games, network games, network information appliances such as web based telephones or call centers, and notification service appliances, like beepers. First code module 36 (FIG. 1) used to apply the metaphor on a Web page is a universal program interface, 6

and acts as a bootstrap loader capable of retrieving and executing programs suitable for such a purpose.

Although the present invention is described in connection with the presentation of media appliance metaphor 111 as applied to Web page 34, it need not be limited to such a media appliance metaphor. Rather, first code module 36 (FIG. 2) can be embedded in a Web page to be executed by a visiting processor platform in order to execute other code modules not associated with media appliance metaphors.

With reference back to FIG. 3, Web page display process 110 begins with a task 112. Task 112 causes Web browser 52 to download Web page 34 at second processor platform 24. In other words, Web browser 52 moves a copy of Web page 34, with the embedded first code module 36 into temporary memory 54 (FIG. 1) of second processor platform 24.

When Web page 34 is downloaded at second processor platform 24 in task 112, a task 114 is performed. Task 114 causes Web browser 52 to automatically execute first code module 36 embedded in Web page 34, a copy of which is now stored in temporary memory 54.

Following task **114**, a task **116** is performed. At task **116**, first code module **36** executes first command line **92** (FIG. **2**) to retrieve second code module **90** by issuing first command **93** to activate Web address **94**, contact server system **26** (FIG. **1**), and call CGI program **84** into execution.

A task **118** is performed in connection with task **116**. Task **118** causes second processor platform **24** to communicate Web address **38** to server system **26** through the execution of first command line **92**, as discussed previously.

Next, a task 120 is performed. Like task 118, task 120 causes second processor platform 24 to communicate browser information 56 (FIG. 1) and platform information 58 (FIG. 1), through the execution of first command line 92, to server system 26. Following task 120, second processor platform 24 performs additional activities (not shown) pertinent to the downloading and presentation of Web page 34 on display device 48 (FIG. 1). Furthermore, as indicated by ellipses following task 120, and relevant to display process 110, second processor platform 24 awaits communication from server system 26 before display process 110 can proceed.

FIG. 5 shows a flow chart of a service response provision process 122 performed by server system 26 (FIG. 1) in response to display process 110 (FIG. 3). Process 122 begins with a task 124. Task 124 causes processor 62 (FIG. 1) of server system 26 to receive first command 93 (FIG. 3).

In response to receipt of first command 93 in task 124, a task 126 is performed. Attask 126, server system 26 receives Web address 38 communicated by second processor platform 24 at task 118 (FIG. 3) of display process 110 (FIG. 3).

Following task 126, a query task 128 is performed. At query task 128, server system 26 determines if Web page 34 located by Web address 38 is previously registered. That is, processor 62 executes a portion of Web address database instructions 80 to access Web address database 68 in order to locate an entry in Web address database 68 corresponding to Web address 38.

When processor 62 determines that there is no entry in Web Address database 68 for Web address 38, process 122 proceeds to a task 130. Task 130 causes processor 62 of server system 26 to perform a registration subprocess.

FIG. 6 shows a registration subprocess 132 performed in response to task 130 of service response provision process 122 (FIG. 4). Registration subprocess 132 is performed by server system 26 to register Web page 34 with the controlling entity of server system 26. In addition, registration

### 7

subprocess 132 is performed to determine a service response

(discussed below) for Web page 34. Registration subprocess 132 is performed automatically the first time that Web page 34 is downloaded at a processor platform. Desirably, registration subprocess 132 is invoked immediately following the design of Web page 34 by a Web page developer. For example, following the design of Web page 34, the Web page developer may download Web page 34 at a processor platform to review the graphical, textual, and audio content of Web page 34 hefore Web page 34 becomes generally accessible by visitors

When query task 128 determines that there is no entry in Web address database 68 for Web address 38 (FIG. 1), server system 26 may schedule a time to perform registration subprocess 132. Alternatively, registration subprocess 132 may be performed at task 130 (FIG. 4) immediately upon acknowledgment that there is no entry in Web address database 68 (FIG. 1).

Registration subprocess 132 begins with a task 134. Task 134 causes server system 26 (FIG. 1) to retrieve Web page 34. Task 134 may also causes server system 26 to retrieve Web pages (not shown) that are nested in association with Web page 34.

In response to task 134, a task 136 is performed. Task 136 causes processor 62 of server system 26 execute a portion of 2 Web address database instructions 80 to extract information content of Web page 34. The information content of Web page 34 is derived from all characters and words that are written on Web page 34, and that are publicly accessible. The information content may then be reduced by extracting informational metatags, or HTML tags, embedded in Web page 34 that are used to specify information about Web page 34. In particular, the "keyword" and "description" metatags usually contain words and description information that accurately describe Web page 34. Other informational content which may be extracted are links, other URLs, domain names, domain name extensions (such as .com, .edu., .jp, uk, etc.), and so forth.

Following task 136, a task 138 is performed. Task 138 causes processor 62 to archive the information content described in connection with task 136

In response to extraction task 136 and archival task 138, a task 140 is performed. Task 140 causes processor 62 (FIG. 1) executing Web address database instructions 80 to pro duce a particular "signature" or profile of Web page 34. This 43 profile is important for determining the nature of the interest by a visitor using second processor platform 24 to display Web page 34 from whence the profile is produced in order to perform a service response (discussed below) related to the profile.

Following task 140, a query task 142 is performed. Query task 142 determines whether or not Web page 34 can be registered. Processor 62 (FIG. 1) may determine that Web page 34 cannot be registered if the information content of Web page 34 is objectionable or otherwise unacceptable to 5. be displayed with added function, i.e., media appliance metaphor 111 (FIG. 4). When query task 142 determines that Web page 34 is not to be registered, subprocess 132 proceeds to a task 144.

Task 144 causes processor 62 (FIG. 2) to form a service response indicating a denial of service. In a preferred embodiment, a desired service response is media appliance metaphor 111 functioning to provide streaming media, in this case music, along with Web page 34. However, with respect to task 144, the service response indicating denial of service may be the media appliance metaphor 111 having a slash through it. Alternatively, the service response may

8 simply be an absence of any media appliance metaphor. Following task 144, subprocess 132 proceeds to a task 146. Referring to FIG. 7 in connection with task 146, FIG. 7

shows Web address database 68 of server system 26 (FIG. 1). Web address database 68 includes as a minimum, a Web address field 150, a Web page profile field 152, a service response field 154, and a parameter set field 156. Task 146 FIG. 6) causes processor 62 (FIG. 1) to generate an entry, for example, a first exemplary entry 158, in Web address database 68. Web address field 150 is designated for a Web address, or URL. Profile field 152 contains the profile of the Web address produced in task 140 (FIG. 6) of registration subprocess 132. Service response field 154 is designated for a service response, and parameter set field 156 is designated for parameters used to assemble second code module 90 having the desired service response.

First entry 158 generated in response to-task 144 (FIG. 6) includes Web address 38 identified simply as URL 1 in Web address field 150, a profile 160 in profile field 152 associated with URL 1 indicates Web page 34 as being directed toward RECREATION/GOLF. A service response 162 related to profile 160 indicating a denial of service is stored in service response field 154 for entry 158, and a denial content parameter set 164 associated with service response 162 are used to form an audible, visual, or other presentation of denial service response 162.

Referring back to query task 142 (FIG. 6) of registration subprocess 132, when query task 142 determines that Web page 34 is registered, subprocess 132 proceeds to a query task 166. At query task 166, processor 62 (FIG. 1) may execute a portion of Web address database instructions 80 to determine if a service response for Web page 34 is to be customized. That is, the Web page developer of Web page 34 has the option of customizing media appliance metaphor 111 (FIG. 4). Such customization may include, but is not limited to music formats tailored to fit the profile, or personality, of Web page 34, the appearance of metaphor 111, the names and formats of the radio channels, the banners that are displayed, the specific type of informational feeds, and so forth.

When processor 62 determines that the service response is to be customized, subprocess 132 proceeds to a task 168. At task 168, processor 62 (FIG. 1) establishes a parameter set for customization of media appliance metaphor 111 to be applied to Web page 34. The custom metaphor is defined by the parameter set. Establishment of the parameter set may be performed through a query exercise performed between server system 26 and the Web page developer of Web page 34. Customization can include references to commercials targeted to Web page 34, custom configuration data, custom Web page metaphor preferences, Web page owner prefer-ences, and so forth.

In response to task 168, a task 170 is performed. Task 170 causes processor 62 to form a service response indicating conditional service, i.e., presentation of media appliance metaphor 111 that has been customized as a result of the activities associated with task 168. Following task 170, registration subprocess 132 proceeds to task 146 for generation of an entry in Web address database 68 (FIG. 7) to store the service response in association with the Web address.

Referring momentarily to FIG. 7, Web address database 68 includes a second exemplary entry 172. Second entry 172 generated in response to task 170 (FIG. 6) includes a Web address 38 in Web address field 150 identified simply as URL 2. A profile 174 in profile field 152 associated with URL 2 indicates Web page 34 as being directed toward

[2013]

### US 7,269,636 B2

### 0

TEXAS COOKING. A service response 176 related to profile 174 indicating conditional service is stored in service response field 154 for entry 172, and a conditional content parameter set 178 associated with conditional service response 176 is used to form an audible, visual, or other presentation of conditional service response 176.

With reference back to registration subprocess 132 (FIG. 6), when processor 62 determines at query task 166 the service response is not to be customized, registration subprocess 132 proceeds to a task 180. Task 180 causes processor 62 to form a service response indicating a predetermined, or default, service. Such a service response is determined by the entity controlling server system 26 (FIG. 1). In task 180, the controlling entity can determine the look and feel of media appliance metaphor 111 (FIG. 4), the 12 particular audio format to be used with media appliance metaphor 111, for example a particular music type, the controls available to a visitor to Web page 34, and so forth. Following task 180, subprocess 132 proceeds to task 146

where an entry is generated in Web address database 68 (FIG. 7) to store the service response in association with the web address. Again referring to Web address database 68 (FIG. 7), Web address database 68 includes a third exemplary entry 182. Third entry 182, generated in response to task 180 (FIG. 6), includes Web address 38 in Web address 25 field 150 identified simply as URL 3. A profile 184 in profile field 152 associated with URL 3 indicates Web page 34 as being directed toward WEDDING. A service response 186 indicating a predetermined service is stored in service response field 154 for entry 182, and a predetermined content parameter set 188 associated with service response 186 is used to form an audible, visual, or other presentation

of predetermined service response 186. Following task 146 and the formation of service response 162 indicating denial of service, the formation of service 33 response 176 indicating conditional service, or the formation of service response 186 indicating predetermined service, Web page 34 is registered, and subprocess 132 exits.

Referring back to service response provision process 122 (FIG. 5) following task 130 in which registration subprocess (11) (13) (FIG. 6) has been performed, or when query task 128 determines that Web page 34 (FIG. 1) identified by Web address 38 (FIG. 1) has been previously registered, provision process 122 continues with a task 190.

Task 190 causes processor 62 (FIG. 1) to receive browser 45 information 56 (FIG. 1) and platform information 58 (FIG. 1) from second processor platform 24 (FIG. 1). As discussed previously, browser information 56 includes, for example, make and version of Web browser 52, what plug-ins are currently present, and so forth. Platform information 58 includes, for example, make and version of platform 24, make and version of the operating system operating on platform 24, and so forth.

In response to task 190, a query task 192 is performed. Query task 192 causes processor 62 to execute a portion of 55 visitor database instructions 82 (FIG. 1) to determine if there is an entry in visitor database 70 related to browser infor-mation 56 and platform information 58. When query task 192 determines that there is no entry in visitor database 70, indicating that a user of second processor platform 24 has not previously downloaded a Web page containing first code module 36, provision process 122 proceeds to a task 194.

Task 194 causes processor 62 to further execute visitor database instructions 82 to perform a visitor registration subprocess. FIG. 8 shows a visitor registration subprocess 196 of service response provision process 122. Visitor registration subprocess 196 is performed for tracking visi-

### 10

tors to Web page 34. Visitor registration subprocess 196 generates visitor database 70 containing visitor demographics and interests that may be useful for targeting advertising and tailoring added function to Web pages

Visitor registration subprocess 196 begins with a task 198. Task 198 causes server system 26 (FIG. 1) to apply tracking index 60 to second processor platform 24 via network connection 96. Tracking index 60, also known as a cookie, is a feature of HTTP that allows the entity controlling server system 26 to place information in memory 42 (FIG. 1) of second processor platform 24. Tracking index 60 allows server system 26 to both store and retrieve information on second processor platform 24. Tracking index 60 is persistent, meaning it remains in memory 42 (FIG. 1) of second processor platform 24 for subsequent use by server system 26. Since tracking index 60 is persistent, tracking index 60 can be used by server system 26 to track a visitor, using second processor platform 24, to any Web page that has embedded therein first code module 36.

In connection with task 198, a task 200 is performed. Task  $200\ \text{causes}\ \text{processor}\ 62\ (\text{FIG},\ 1)$  to generate an entry in visitor database  $70\ \text{to}\ \text{store}\ \text{browser}\ \text{information}\ 56\ \text{and}$ platform information 58 in association with tracking index Following task 200, visitor registration subprocess exits.

FIG. 9 shows visitor database 70 generated by server system 26 of computer network 20. Visitor database 70 includes as a minimum, a tracking index field 202, a browser ID field 204, a platform ID field 206, and a visitor preferences field 208. Task 200 (FIG. 8) causes processor 62 (FIG. to generate a visitor database entry 210, in visitor data-base 70. Tracking index field 202 is designated for a tracking index, or cookie, such as tracking index 60 identifying second processor platform 24. Browser ID field 204 contains browser information 56 received in task 190 (FIG. 5) of provision process 122. Likewise, platform ID field 206 is designated for platform information 58 received in task 190. Visitor preferences field 208 is designated for an optional visitor specified parameter set 212 assembled in response to

a visitor pre-registration process (discussed below). Referring back to service response provision process 122 (FIG. 5), following task 194 in which visitor registration subprocess 196 is performed or when query task 192 deter-mines that entry 210 (FIG. 9) is present in visitor database 70, process 122 proceeds to a query task 214.

Query task 214 determines if entry 210 includes visitor specified parameter set 212. As mentioned previously, visitor specified parameter set 212 may be present if second processor platform has previously performed a visitor preregistration process

FIG. 10 shows a visitor pre-registration process 216 performed prior to invoking Web page display process 110 (FIG. 3). Visitor pre-registration process 216 may be performed by a user of second processor platform 24 (FIG. 1) via an access account (not shown). Visitor pre-registration process 216 allows users to have some preference control over any added function, such as media appliance metaphor 111 (FIG. 4) that they may encounter when downloading Web pages having first code module 36 embedded therein.

Visitor pre-registration process 216 begins with a task 218. Task 218 causes processor 62 (FIG. 1) of server system 26 to receive a request (not shown) to pre-register from second processor platform 24. Such a request may be received over a communication link, such as network con-nection 96, via Internet 28, following the assignment of an access account to second processor platform 24. In connection with task 218, a task 220 is performed. Task

220 causes processor 62 to receive browser information 56

11 and platform information 58 from second processor platform 24 via network connection 96.

Following task 220, a task 222 is performed. In a manner similar to task 198 of visitor registration process 196 (FIG. 8), server system 26 applies a tracking index or cookie, such a), server system 20 applies a tracking index of cookie, such as tracking index 60, to second processor platform 24. Next a task 224 is performed. In task 224, processor 62

and second processor platform 24 perform an interactive process to obtain visitor specified parameters for establishing visitor specified parameter set 212 (FIG. 9). Such visitor specified parameters may include, for example, the appearance of specified metaphors, specific audio channels, format preferences, such as location on the Web page, size, color, and so forth.

Following task 224, a task 226 is performed. Task 226 causes processor 62, through the execution of visitor database instructions 82 (FIG. 1), to generate an entry, such as entry 210 (FIG. 9) in visitor database 70 to store browser information 56 and platform information 58 in association with tracking index 60.

In addition a task 228 is performed in connection with task 226. Task 228 causes processor 62, executing visitor database instructions 82, to append entry 210 with visitor specified parameter set 212, as illustrated in visitor database 70 (FIG. 9). Following task 228, visitor pre-registration 25 process 216 exits.

Referring back to query task 214 of service response provision process 122 (FIG. 5), when processor 62 determines that entry 210 (FIG. 9) includes visitor specified parameter set 212 obtained through the execution of visitor pre-registration process 216 (FIG. 10), process 122 proceeds to a task 230.

Task 230 causes processor 62 to access Web address database 68 to amend a service response in service response field 154 (FIG. 7) to indicate a visitor specified conditional service is to be provided for second processor platform 24. Referring momentarily to Web address database 68 (FIG. 7), database 68 includes a fourth exemplary entry 232 for a Web address 38 identified simply as URL 4 in Web address field 150, a profile 234 in profile field 152 associated with URL 4 indicates Web page 34 as being directed toward FOOT-4 indicates web page 34 as being directed toward FOOT-BALL. Service response 186 indicating predetermined ser-vice is entered in service response field 154 for fourth entry 232, and predetermined content set 188 associated with service response 186 is entered in parameter set field 156.

In response to task 230, service response field 154 also includes a flag 236 associated with tracking index 60 indicating that predetermined service response 186 is amended to conditional service response 176 for second platform 24. Flag 236 indicates to processor 62 to access visitor prefer-ences field 208 (FIG. 9) of visitor database 70 for visitor specified parameter set 212. Although, fourth exemplary entry 232 is shown having a predetermined service response 186, it should be readily understood that the service response may be a conditional response 176 (FIG. 7) in which the Web page designer has customized metaphor 111 (FIG. 4) during registration subprocess 132 (FIG. 6).

With reference back to process 122 (FIG. 5) following task 230 or when query task 214 determines that entry 210 (FIG. 9) of visitor database 70 does not include visitor specified parameter set 212, process 122 proceeds to a task 238.

Task 238 causes processor 62 to execute code assembler instructions 86 (FIG. 1) to assemble second code module 90. Second code module 90 is assembled by accessing the predetermined one of denial of service response 162 (FIG. 7), conditional service response 176 (FIG. 7), and predeter12

mined service response 186 (FIG. 7) from Web address database 68. In addition, second code module 90 is assembled in response to browser information 56 and platform information 58. In other words, second code module 90 is assembled to include the service response and to work with any combination of browser/platform systems.

This feature eliminates the need for an affiliate program to be hard coded, installed onto Web page 34, then tested and debugged by programmers. In addition, since second code module 90 is assembled in response to browser information 56, second code module 90 is compatible with Web browser 52 (FIG. 1) used by second processor platform 24 (FIG. 1).

Second code module 90 may also include another Web address 240, represented in parameter set field 156 of second entry 175 of Web address database 68 (FIG. 7). In this exemplary scenario, the media source (audio, video, graphics, banners, informational feed, etc.) originates from a platform (not shown) connected through Internet 28 (FIG. 1) whose location is specified by Web address 240.

Following assembly of second code module 90 in task 238, a task 242 is performed by server system 26. Task 242 causes processor 62 through the execution of CGI program 84 (FIG. 1), to communicate second code module 90 to second processor platform 24 via network connection 96. In addition, through the execution of communication instructions 88 (FIG.  $\tilde{1}$ ) and the execution of appropriate command and control protocols, processor 62 manages servers 72 (FIG. 1) in order to direct information content from the media source having Web address 240 to second processor platform 24.

Referring to Web page display process 110 (FIG. 3), display process 110 performs a task 244. Task 244 is complementary to task 242 of provision process 122. That is, as server system 26 communicates second code module 90 to second processor platform 24, task 244 causes platform 24 to receive, via network connection 96 (FIG. 1), second code module 90. Second code module is subsequently stored in temporary memory 54 (FIG. 1) of second processor platform 24.

Following receipt of second code module 90, process 110 proceeds to a task 246. Task 246 causes Web browser 52 (FIG. 1) to execute third command line 100 (FIG. 2) of first code module 36 containing comment tag 102. In addition, task 246 causes Web browser 52 to execute fourth command line 104 (FIG. 2) of first code module 36 issuing second command 106 to initiate the execution of second code module 90.

In response to issuing second command 106 in task 246. a task 248 is performed. Task 248 causes Web browser 52 to execute second code module 90

In response to task 248, a task 250 is performed. Task 250 causes media appliance metaphor 111 (FIG. 4) to be applied to Web page 34 for display at display device 48 (FIG. 1). Of course, as discussed previously, if the service response is denial of service response 162, media appliance metaphor III may be presented with a slash through it or may be absent from Web page 34. Referring to FIG. 4, the service response is media appli-

ance metaphor 111 presenting a radio image. Through media appliance metaphor 111, streaming audio in the form of a radio channel 252 playing country music is provided and presented through speakers 50 (FIG. 1). Country radio channel 252 enhances the appeal of Web page 34 through an audio experience that compliments Web page 34 whose information content involves Texas Cooking. In connection with music provided through radio channel 252, commercials may be aired that are related to the information content

[2013

### US 7,269,636 B2

### 13

of Web page 34. Such commercials may include content relevant to Texas cooking, for example, food items, antacids, barbecues, and so forth. Thus, metaphor 111 is able to deliver targeted advertising to a visitor accessing Web page 34.

Metaphor 111 also includes additional controls. For example, a drop down menu 254 is provided for selection of a different radio channel. In addition, a control button 256 allows a user to forward and reverse radio channel 252, another control button 258 allows a user to play or pause radio channel 252, and a volume slide 260 allows a user to adjust the volume of radio channel 252. An arrow image 262 included in metaphor 111 activates a portable mode (discussed below).

In response to the display of metaphor 111 in task 250, a query task 264 is performed. Query task 264 causes second processor platform 24, operating through Web browser 52, to determine if a command is detected to detach metaphor 111 from Web page 34 in order to activate a portable mode. A portable mode may be selected when a user clicks on arrow image 262. When task 252 determines that the portable mode has been selected process 110 proceeds to a task 266.

Task 266 causes second processor platform 24 to display metaphor 111, in a portable mode, on a refreshed display. FIG. 11 shows electronic display 48 presenting media appliance metaphor 111 detached from the Web page 34 and appearing in a portable mode 268. In an exemplary embodiment, when arrow image 262 is clicked, metaphor 111 changes in appearance to portable mode 268. This change of appearance may reflect a predetermined response by server system 26 or visitor specified preferences set in visitor pre-registration process 216 (FIG. 10).

FIG. 12 shows electronic display 48 presenting a new Web page 270 downloaded at second processor platform 24 and including media appliance metaphor 111 in portable mode 268. Thus, although Web page 34 (FIG. 11) is no longer being display on electronic display 48, a user of second processor platform is still able to enjoy the information content supplied by metaphor 111.

Following task 266 and when query task 264 determines that metaphor 111 is not to be detached from Web page 34, a query task 272 is performed. Query task 272 determines if display of metaphor 111 is to be terminated. Metaphor 111 may be terminated when a user of second processor platform 24 does not detach metaphor 111 from Web page 34 and downloads a subsequent Web page. In another exemplary scenario, second processor platform 24 may be voluntarily or involuntarily disconnected from server system 26 through the execution of fifth command line 108 (FIG. 2) of first code module 36 terminating second command 106 (FIG. 2). In yet another exemplary scenario, metaphor 111 may be terminated when in portable mode 268 by clicking on the close window control, such as an X symbol 274 (FIG. 12).

When query task 272 determines that metaphor 111 is not to be terminated, program control loops back to task 250 to continue display of metaphor 111. However, when query task 272 determines that metaphor 111 is to be terminated process 110 proceeds to a task 276.

Task 276 causes second processor platform 24 to discontinue the display of metaphor 111 on display device 48. Following task 276, process 110 exits.

Referring to service response provision process 122 (FIG. 5), processor 62 (FIG. 1) of server system 26 performs query 14

task 278. Query task 278 is complementary to query task 272 of display process 110. That is, processor 62 monitors for the termination of metaphor 111 in query task 272 and determines at query task 278 whether service should continue.

Communication instructions **88** (FIG. **1**) executed by processor **62** includes a timing parameter, or clock, (not shown) that is started to allow for a continuous periodic check for continuation of service. In query task **278**, when service is to continue, process **122** proceeds to a task **280**. Task **280** causes server system **26**, through the continued execution of communication instructions **88** at processor **62**, to continue directing streaming media associated with metaphor **111** to second processor platform **24**. Following task **280**, process **122** loops back to query task **278** to continue the periodic check for continuation of service. When query task **278** determines that service is to be

When query task 278 determines that service is to be discontinued, process 122 proceeds to a task 282. Task 282 causes server system 26 to terminate services. That is, task 282 causes server system 26 to discontinue directing streaming media associated with metaphor 111 to second processor platform 24. Following task 282, process 122 exits.

In summary, the present invention teaches of a method and system for adding function, such as streaming media or other media services to a Web page, through the implementation of a simple code module embedded in the HTML of the Web page. The code module is compatible with Web browsers which adhere to the standards for HyperFext Transfer Protocol (HTTP) because it is implemented using a common subset of the current HTML standard command set. In addition, the code module is easily distributed through the Internet, and is readily copied and pasted into a Web page during Web page development activities, and undergoes automatic execution and registration with minimal effort by the Web page developer. The present invention is able to tailor the added function based on information about the Web page in which it is embedded and based on visitor specified preferences.

Although the preferred embodiments of the invention have been illustrated and described in detail, it will be readily apparent to those skilled in the art that various modifications may be made therein without departing from the spirit of the invention or from the scope of the appended claims. The specification and drawings are, accordingly, to be regarded in an illustrative rather than restrictive sense. Furthermore, although the present invention is described in connection with a media appliance metaphor for providing streaming audio, this is not intended to be limiting. For example, the metaphor may providing streaming video and other multimedia communication formats.

What is claimed is:

uand.

 A method of operating a computer network to add function to a Web page comprising: downloading said Web page at a processor platform, said

- downloading said Web page at a processor platform, said downloading step being performed by a Web browser; when said Web page is downloaded, automatically executing a first code module embedded in said Web page;
- said first code module issuing a first command to retrieve a second code module;
- assembling, in response to said issuing operation, said second code module having a service response; said first code module issuing a second command to
- initiate execution of said second code module; and initiating execution of said second code module at said processor platform in response to said second com-

### US 7,269,636 B2

40

### 15

2. A method as claimed in claim 1 wherein said first code module issues said first command to retrieve said second code module from a server system via a network connection.

3. A method as claimed in claim 1 wherein said assembling operation is performed at a server system, and said method further comprises downloading said second code module to said processor platform. 4. A method as claimed in claim 1 wherein said Web

browser employs HyperText Transfer Protocol (HTTP), said first code module and said Web page are generated in a 10 HyperText Markup Language (HTML), and said first code

module includes a comment tag informing said Web browser to ignore said second command.

A method as claimed in claim 1 wherein said method further comprises: receiving, at a server system, a Web address of said Web

page; determining if said Web page is registered with said server

system; and when said Web page is not registered, performing a 20 registration of said Web page. 6. A method as claimed in claim 5 wherein said perform-

ing operation comprises:

receiving said Web page at said server system;

extracting informational content of said Web page; archiving said informational content of said Web page; and

producing a profile of said Web page in response to said

extracting and archiving steps. 7. A method as claimed in claim 6 wherein said service 30 response is related to said profile of said Web page, and said method further comprises:

- storing said service response in association with said Web address: and
- accessing said service response when said first code 35 module issues said command so that said service response is included in said second code module.

8. A method as claimed in claim 1 wherein said service response is one of a denial of service indication, a condi-

tional service indication, and a predetermined service. 9. A method as claimed in claim 1 further comprising presenting said service response at said processor platform

in response to said initiating operation. 10. A method as claimed in claim 9 further comprising terminating said presenting operation upon detection, at said 45 server system, of a terminate service response indicator from said processor platform.

11. A method as claimed in claim 1 wherein said service response is a metaphor, and said method further comprises the step of displaying said metaphor in connection with said Web page on said processor platform.

 A method as claimed in claim 11 further comprising the step of customizing said metaphor to include a parameter set relevant to said Web page, said customized metaphor describing a conditional service presented upon execution of 55 said second code module.

13. A method as claimed in claim 1 further comprising the steps of:

- executing said second code module in response to said initiating operation, said second code module including 60
- a Web address for a second Web page; downloading information content from said second Web

page at said processor platform; and presenting said information content in said service

response at said processor platform. 14. A method of operating a computer network to add function to a Web page comprising:

### 16

downloading said Web page at a processor platform, said downloading step being performed by a Web browser; when said Web page is downloaded, automatically executing a first code module embedded in said Web page;

said first code module issuing a command to retrieve a second code module:

receiving, at a server system, information characterizing at least one of said processor platform and said Web browser:

assembling, in response to said issuing operation, said second code module having a service response, said assembling operation being performed at a server system, and said assembling operation assembling said

second code module in response to said information; downloading said second code module to said processor platform; and

initiating execution of said second code module at said processor platform. 15. A method as claimed in claim 14 further comprising

storing said information in a visitor database of said server system, said information being associated with a tracking index.

16. A method as claimed in claim 15 further comprising 25 the steps of:

applying said tracking index to said processor platform in response to said information; and

using said tracking index at said server system to track and identify said processor platform.

17. A method of operating a computer network to add function to a Web page comprising: downloading said Web page at a processor platform, said

downloading step being performed by a Web browser;

when said Web page is downloaded, automatically executing a first code module embedded in said Web said first code module issuing a command to retrieve a

second code module; assembling, in response to said issuing operation, said

second code module having a service response, said service response is a metaphor;

initiating execution of said second code module at said processor platform; displaying said metaphor in connection with said Web

page on said processor platform;

detaching said metaphor from said Web page; and displaying said metaphor disassociated from said Web page.

18. A computer readable code module for adding function to a Web page, said code module configured to be embedded in said Web page generated in a HyperText Markup Language (HTML) and configured for automatic execution when said Web page is downloaded to a client machine supporting a graphical user interface and a Web browser, said computer readable code module including: means for communicating a Web address of said Web

page to a server system via a network connection to initiate a download of a second computer readable code module to said client machine;

means for commanding an assembly, at said server system, of said second computer readable code module containing a service response related to said Web page; means for commanding a download of said second com-

puter readable code module to said client machine; means for initiating execution of said second computer readable code module following said download of said second computer readable code module; and

### US 7,269,636 B2

### 17

means for providing a comment tag informing said Web browser to ignore said initiating means.
19. A computer readable code module as claimed in claim

19. A computer readable code module as claimed in claim 18 further comprising means for communicating information characterizing at least one of said Web browser and said 5 client machine to said server system so that said assembled second computer readable code module is responsive to said

second computer readable code module is responsive to said information. 20. A method of operating a computer network to add

- function to a Web page comprising: 10 downloading said Web page at a processor platform, said
- downloading operation being performed by a Web browser; when said Web page is downloaded, automatically
- when said Web page is downloaded, automatically executing a first code module embedded in said Web 15 page, wherein execution of said first code module initiates retrieval of a second code module;
- receiving, at a server system, information from said processor platform;
- providing, from said server system, said second code 20 module having a service response, said service response being formed in response to said information; downloading said second code module to said processor
- platform; and initiating execution of said second code module at said 25 processor platform.

21. A method as claimed in claim 20 wherein said information received at said server system characterizes at

least one of said processor platform and said Web browser.
22. A method as claimed in claim 20 further comprising: 30 obtaining informational content of said Web page at said

server system; and determining said service response related to said informational content. 18

- 23. A method as claimed in claim 20 further comprising: storing, at said server system, said service response in association with a Web address of said Web page; and said providing operation accesses said service response
- associated with said Web address so that said service response is included in said second code module.
  24. A method as claimed in claim 20 wherein said service

response is one of a denial of service indication, a conditional service indication, and a predetermined service. 25. A method as claimed in claim 20 further comprising

 A method as claimed in claim 20 infinite comprising presenting said service response at said processor platform in response to said initiating operation.
 A method as claimed in claim 25 further comprising

26. A method as claimed in claim 25 further comprising terminating said presenting operation upon detection, at said server system, of a terminate service response indicator from said processor platform.

27. A method as claimed in claim 20 wherein said service response is a metaphor, and said method further comprises the step of displaying said metaphor in connection with said Web page on said processor platform.

Web page on said processor platform.
28. A method as claimed in claim 27 further comprising: detaching said metaphor from said Web page; and displaying said metaphor disassociated from said Web

page on said processor platform.
29. A method as claimed in claim 20 wherein said second

code module includes a Web address for a second Web page, and said method further comprises:

downloading information content form said second Web page at said processor platform in response to said growting of order accord accord module, and

execution of said second code module; and presenting said information content in said service response at said processor platform.

\* \* \* \* \*